


CONTENTS

Brief Profile of Steamships Trading Company Limited 2
Financial Highlights
Chairman's Report
Directors' Review
Review of Operations - LOGISTICS
Consort Express Lines
Pacific Towing
Transport & Port Services
Review of Operations - PROPERTY
Coral Sea Hotels
Pacific Palms Property
Review of Operations - COMMERCIAL
Laga Industries
Colgate Palmolive
Sustainability
Corporate Governance
Financial Section
Statements of Comprehensive Income
Statement of Changes in Equity 16
Balance Sheets
Statements of Cash Flows
Notes to the Financial Statements 19
Independent Auditor's Report 50
Directors' Report
Stock Exchange Information 56
Company Directory



BRIEF PROFILE OF STEAMSHIPS GROUP

Steamships Trading Company (Steamships) is a committed investor in Papua New Guinea with a near 100 year history. The group is a well-established business conglomerate with diverse commercial interests and listings on both the Australian and Port Moresby Stock Exchanges.

Steamships has a vision to build a valuable and profitable business that is widely respected as being the best group to work for and with which to do business.

Integral to this vision are the following business strategies:

- The long-term development of a diversified range of businesses in which shareholder value can be created,
- Employment of staff who we believe will further our strategic objectives and will be committed to the group for the long term and providing them with rewarding careers,
- Operational excellence in the way we conduct our business,
- Doing business in a sustainable manner, and
- Commitment to the highest standards of corporate governance.

The Group employs over 4,000 PNG citizens and non-citizens in 6 diverse divisions grouped under the 3 operating categories of Logistics, Property and Commercial.

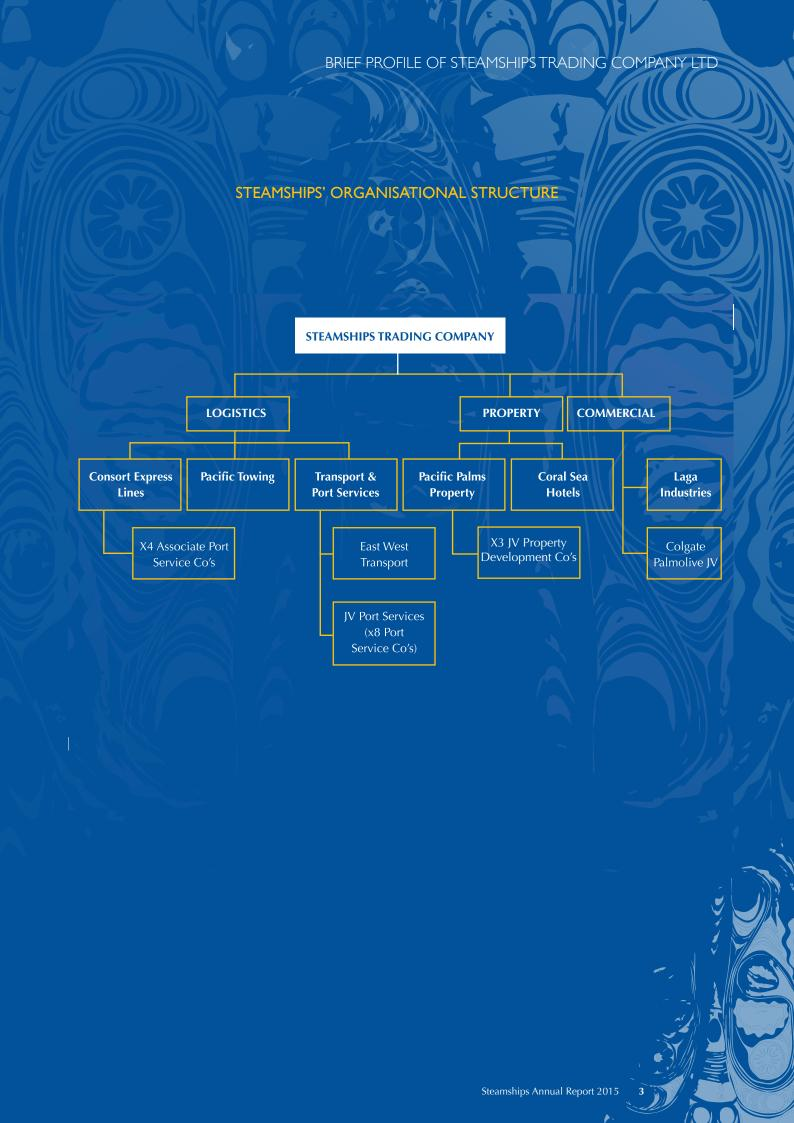
Steamships core values include the following:

- Safety We prioritise safety awareness and compliance to ensure our business operations are conducted safely.
- Integrity Taking the more ethical and honest path; honouring our commitments and delivering on our promises; creating a bond of trust that sustains relationships with our staff, customers, shareholders, business partners and the communities in which we do business.
- Excellence Our customers and colleagues expect us to deliver high quality goods and services. If something is to be done, we believe it should be done in the best possible way.
- Customer Focus Our customers are the final judges of our success or failure. We understand and respond to the needs of our customers.

- People Development We value a working environment that fosters innovation and encourages personal development and learning.
- Humility We believe in the need to respect and to learn from others. To do this we must be aware of our own limitations and to seek to understand other perspectives. Humility guides our approach to colleagues, customers and partners. This does not mean that we lack self-confidence but that we act with humble pride.
- Continuity We take a long term view. We grow our business sustainably and create enduring value that earns the respect of our customers, our staff, our communities and our shareholders.

Steamships is aware of its prominent position in the community and its responsibility to serve that community. The Group continues to be one of PNG's largest private sector employers and one of the largest supporters of community initiatives in education, health and social welfare. Steamships ensures that core sustainability concepts are embedded in its business models and systems. The Group is wholly aware that its business goals cannot be achieved unless this is the case. Steamships cannot succeed without the engagement and support of the people it employs, the loyalty and satisfaction of its customers, the local communities and the environment in which it operates.

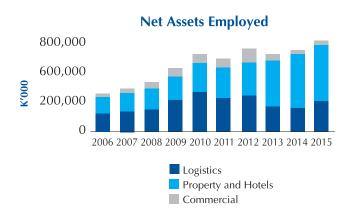
Ninety-seven years on, Steamships is still showing it has the resources and capacity, vision and capability to meet the dynamic needs of a growing country.



2015 FINANCIAL HIGHLIGHTS	2015 K'000	2014 K'000	Change %
Revenue (including discontinued operations)	773,535	941,708	-18%
Profit attributable to shareholders	98,979	88,655	12%
Cash generated from operations	202,821	222,512	-8%
Net cash inflow/(outflow) before financing	121,601	13,193	822%
Shareholders' funds	789,087	735,964	7%
External Borrowings	644,667	700,883	-8%
Earnings per share (toea)	319	286	12%
Dividends per share (toea)	130	140	-7%
Shareholders' funds per share (toea)	2,545	2,373	7%
Underlying profit attributable to shareholders	80,651	108,808	-26%
Underlying earnings per share (toea)	260	351	-26%
Gearing ratio	43.5%	47.8%	-9%
Interest cover	6.3	5.8	9%
Dividend cover	2.5	2.0	20%









SUMMARY OF PAST PEFORMANCE

	2006	2007	2008	2009	2010	2011	2012	2013	2014	2015
INCOME CTATEMENT (in all discoul)	K'000	K'000	K'000	K'000	K'000	K'000	K'000	K'000	K'000	K'000
INCOME STATEMENT (including disconti	333,966	404,592	462,972	495,976	789,918	920,357	986,310	930,934	941,708	773,535
Revenue Profit before tax	53,502	91,208	111,615	120,602	180,834	233,967	265,574	79,747	134,789	136,042
Share of associates profit	15,115	15,029	16,837	16,732	11,416	13,859	14,188	9,697	3,843	3,062
Income tax expense	(18,357)	(27,869)	(32,808)	(34,637)	(53,935)	(67,727)	(81,414)	,	(38,487)	(37,710)
Minority interests	(2,781)	(4,211)	(52,608)	(6,137)	(21,870)	(21,838)	(20,648)	38,609	(11,490)	(2,415)
Net profit attributable to shareholders*	47,479	74,157	90,226	96,560	116,445	158,261	177,700	114,011	88,655	98,979
Depreciation transfer	1,467	1,467	159	0	0	(1,061)	0	0	00,033	()
Equity adjustment	0	0	0	0	0	0	0	(8,994)	0	2,206
Dividends paid or provided	(31,008)	(38,760)	(45,272)	(45,272)	(31,008)	(58,916)	(88,373)	(57,365)	(43,411)	(40,311)
Earnings retained this year	17,938	36,864	45,113	51,288	85,437	98,284	89,327	47,652	45,244	60,874
,	<u> </u>	<u> </u>	·							
*Underlying profit attributable to										
shareholders	35,067	49,926	67,770	85,120	113,597	153,566	156,213	128,367	108,808	80,651
BALANCE SHEET										
SHARE CAPITAL & RESERVES										
Issued Capital	24,200	24,200	24,200	24,200	24,200	24,200	24,200	24,200	24,200	24,200
Retained Earnings	218,833	254,230	302,595	353,883	428,157	554,349	652,978	689,777	711,764	764,887
Shareholders' funds	243,033	278,430	326,795	378,083	452,357	578,549	677,178	713,977	735,964	789,087
Minority Shareholder's Interest	11,094	13,684	18,336	43,854	62,851	75,365	84,322	22,907	30,773	47,515
EQUITY	254,127	292,114	345,131	421,937	515,208	653,914	761,500	736,884	766,737	836,602
F. 1.4	227772	2/227/	252271	/// 10/	707 510	020.700	1.022.071	1.0// 202	1 1 1 5 1 2 2	1.072.055
Fixed Assets / Investment Properties	227,773	263,276	353,261	664,196	786,510		1,023,861		1,115,123	
Investments in Associated Companies Future Income Tax Benefit	16,839	22,225	33,337	17,939	15,416	28,445	38,687	31,471	33,193	36,458 36,914
Goodwill	12,944 3,568	5,358 3,568	4,150 7,578	7,305 17,183	9,282 17,183	0 17,183	0 17,183	21,081 93,617	33,521 80,491	36,914 80,491
Current assets	98,006	137,623	154,508	203,480	294,203	299,634	411,920	352,549	366,479	400,480
TOTAL ASSETS	359,130	432,050	552,834		1,122,595				1,628,807	
TOTALASSETS	337,130	132,030	332,031	710,103	1,122,373	1,203,771	1,171,031	1,505,111	1,020,007	1,027,270
Current Liabilities	98,517	134,941	122,562	236,847	273,055	283,445	370,396	230,390	190,621	541,292
Non-Current Liabilities	6,486	4,995	85,141	251,319	334,331	346,612	359,755	597,837	671,449	249,404
TOTAL LIABILITIES	105,003	139,936	207,703	488,166	607,386	630,057	730,151	828,227	862,070	790,696
NET ASSETS	254,127	292,114	345,131	421,937	515,208	653,914	761,500	736,884	766,737	836,602
RATIOS										
Current assets to current liabilities	0.99	1.02	1.26	0.86	1.08	1.06	1.11	1.53	1.92	0.74
Borrowings to shareholders funds	10.6%	13.6%	34.8%	89.1%	89.7%	70.1%	72.6%	89.7%	95.2%	81.7%
Gearing	9.2%	11.5%	24.8%	44.4%	44.0%	38.3%	39.2%	46.5%	47.8%	43.5%
Tangible net asset backing per share (toea)	8.08	9.31	10.89	13.05	16.06	20.53	24.00	20.75	22.13	24.38
Net profit to revenue %	14.1%	18.2%	19.4%	19.3%	14.5%	16.9%	17.1%	12.2%	9.4%	12.8%
Net profit to shareholders' funds %	19.5%	26.6%	27.6%	25.5%	25.7%	27.4%	26.2%	16.0%	12.0%	12.5%
Underlying profit to shareholders' funds %	14.4%	17.9%	20.7%	22.5%	25.1%	26.5%	23.1%	18.0%	14.8%	10.2%
Dividends per share (toea)	100	125	146	146	100	190	285	185	140	130
EPS (toea)	153	239	291	311	376	510	573	368	286	319
Underlying EPS (toea)	113	161	219	275	366	495	504	414	351	260
Earnings retained %	37.8%	49.7%	50.0%	53.1%	73.4%	62.1%	50.3%	41.8%	51.0%	61.5%

Notes

Earnings per share = profit attributable to shareholders / average shares in issue

Gearing = debt / debt plus equity

Interest cover = earnings before interest and tax / net finance charge

Dividend cover = profit attributable to shareholders / total dividend paid and provided

CHAIRMAN'S REPORT

Trading conditions remained challenging across all sectors in 2015 as anticipated. Whilst cocoa and copra prices remained firm, coffee and palm oil prices continued to decline which together with the arguably overvalued Kina took their toll on the non-resource sector of the economy which supports the vast majority of Papua New Guinea's citizens.

The collapse in oil and gas prices brings uncertainty to anticipated projects but the quality of PNG resources should mean that it is a question of when not if development will commence. Signs of early works on the Total SA-led Papuan LNG project, and on the delayed feasibility study for the Wafi-Golpu gold project in Morobe Province will be a welcome relief if they materialise. Also encouraging is the reopening of the Ok Tedi copper mine in March 2016.

Hitherto government infrastructure expenditure has kept PNG's economy ticking over since the completion of the PNG LNG Project in 2014. With a national budget deficit due to reduced revenues there is a more restrained 2016 outlook which combined with subdued gas and mining investment will likely see another difficult year in 2016.

With Port Moresby hosting the APEC economic leaders meeting in November 2018 there will be many related satellite events in the lead up years and we can expect to see more activity. This will be supplemented by the recently secured ACP Group Leaders Summit to be hosted by PNG in 2016.

A continued lack of foreign currency is restricting imports and making further domestic capital investment difficult; a sovereign bond 'circuit breaker' is hoped to replenish reserves.

Within Steamships the logistics businesses undertook a significant restructuring in 2015 with the merger of our two shipping divisions into one, and the merger of our two land side logistics divisions into one. Both of these initiatives foresaw the need to reduce structural costs to enhance competitiveness. Investment in newer marine tonnage in 2014 paid dividends in the year improving cost efficiency and reliability.

Our property division remained largely resilient by virtue of its investments in scale and strategic locations; these attributes have positioned the business to ride out the stresses created by over-supply in some sectors. Unfortunately we suffered a material fire loss at the Central

Waigani complex, albeit fully insured – redevelopment works are expected to complete by the end of 2017.

Our Hotels division continues to invest significantly in the upgrade of its product and service standards to better attract and retain custom in an increasingly competitive market. The division implemented some, and continues to review, expansion plans for leisure dining in anticipation of increasing disposable incomes over the medium term.

Management of the transition of Laga from a manufacturer of a variety of consumer goods to a business more focused upon ice cream manufacturing, sales and distribution was achieved during the year by new management, applying a more disciplined and structured approach to delivering the basics.

The overall pace of capital investment was consciously decelerated in 2015 as the economic downturn is digested. This has allowed a strengthening of the balance sheet through reduced gearing and positions Steamships well to capitalise on opportunities that could arise.

Steamships remain confident in the longer term prospects for the PNG economy. In the short term a degree of caution will continue to be exercised and disciplines applied that have assisted Steamships over 97 years to navigate the occasional bumpy road on PNG's journey of development.

Steamships will continue to invest in the training and development of its staff despite the slowdown. We intend to be well positioned for when the economy regathers steam and our team can continue to grow Steamships. I thank all our staff for their commitment and hard work which have been and will remain critical to the success of Steamships.

GL Cundle

Chairman

31 March 2016

DIRECTORS' REVIEW

The Directors of Steamships Trading Company Limited advise a profit after tax and minority interests of K99.0 million for the 12 months to December 2015, compared to a profit of K88.7 million for the same period in 2014 (a 11.6% increase). However, adjusting for significant items the underlying profit attributable to shareholders decreased 25.9% from K108.8 million in 2014 to K80.7 million in 2015 as shown below:

	2015	2014	
	Km's	Km's	Change
Net profit attributable to shareholders	99.0	88.7	11.6%
Add back/(less) impact of significant (post tax and minority interest)			
Unrealised gain on change in control of Pacific Rumana	(18.9)	-	
Impairment of coastal slipway	1.3	-	
Impairment of fleet and equipment (post highway closure)	(0.7)	15.7	
Gain on sale of Datec (PNG) Ltd	-	(7.1)	
Trade Winds impairment	0.9	4.0	
Laga office and amenities impairment	(1.0)	4.6	
Laga inventory impairment	-	1.5	
Other	-	1.5	
Total impact of significant items	(18.3)	20.2	
Underlying profit attributable to shareholders	80.7	108.8	-25.9%

The year on year result reflects the expected continued weakening in economic conditions; the latter half of the year in particular was adversely effected not only by the continued collapse in oil prices (withering resources sector investment), but also by the affects of the El Nino with its consequent impact on our riverine shipping activity in the Western Gulf. As a consequence 2015 sales declined 12% to K773.5 million against last year's K879.3 million on a continuing basis.

Depreciation in 2015 was K102.1 million (excluding impairments) against K104.7 million in 2014, and interest on borrowings (excluding capitalised interest) was K26.0 million against K28.9 million in 2014. Capital expenditure for the 12 months was K109.7 million (with capitalised interest of K1.5 million) against K201.3 million (with capitalised interest of K4.9 million) in 2014 reflecting a conscious slowdown in project activity in the economic climate. The group's net operating cash flow generation declined 8.8% to K202.8 million against K222.5 million in 2014.

A final dividend of 35 toea per share will be paid after the annual general meeting on the 13th of May 2015, subject to our ability to secure foreign exchange for non PNG shareholders. This brings the total dividend for the year to 130 toea per share (2014 = 140 toea per share) representing 50% of profit after tax as adjusted for non-cash exceptional items. The dividend is unfranked and there is no conduit foreign income.

As a result of reduced capital spend borrowings declined 8% to K645 million and gearing improved 9% to 43.5%. Interest cover remains at a comfortable 6.3 times. Certain of the Group's banking facilities mature at the end of 2016 and the Directors are currently negotiating renewals of all the Group's facilities for a further three to five year period under a Common Terms Deed, together with refinancing of joint venture borrowing arrangements where possible off balance sheet.

REVIEW OF OPERATIONS - LOGISTICS

CONSORT EXPRESS LINES

During 2015 the group merged its shipping interests together with the sale of Steamships Coastal Shipping to Consort Express Lines. The combined division operates a fleet of 21 coastal vessels (7 geared, multi-purpose deep water vessels and 14 shallow water landing craft, tugs and barges). All are PNG flagged and manned with all safety and technical specifications maintained according to Lloyds international standards.

LINER SERVICES

Consort connects 15 ports in PNG and provides an international service to Townsville, Australia. The Division has scheduled services to the North Coast (Madang, Basamuk, Wewak, Vanimo), South Coast (Port Moresby, Oro Bay, Alotau), New Guinea Islands (Kimbe, Rabaul, Kavieng), Bougainville (Buka, Kieta), Australia (Townsville) and to Western Province (Daru, Kiunga). Consort proudly serves the people of PNG by providing the sole supply link to many of the communities on its routes.

The division can carry a range of cargoes including containerised, break-bulk, reefer, LCL and project cargo. Consort transports cargo for a diverse customer base from domestic manufacturers and wholesalers to international liner carriers transhipping cargoes to outports.

In addition to owning and operating ships, Consort provides complementary depot services to customers at its Lae hub (including bond yard, container storage and wash bay facilities) and is a shareholder and manager of stevedoring operations at five PNG ports (Riback Stevedoring, Lae; United Stevedoring Limited, Lae; United Stevedoring Limited, Port Moresby; Makerio Stevedoring, Buka; Nikana Stevedoring, Kieta). These stevedoring companies are partnerships between Consort and local landowner companies and provide significant employment opportunities for the nearby communities.

PROJECT CHARTERS

Consort provides short and long term vessel charters specialising in shallow water river shipping, and together with the Transport & Port Services Division develops, implements and supports intermodal logistics solutions linked to land based services such as road transport, cargo handling, storage, agencies, customs clearance, lay down areas and warehousing.

As expected the continued slowing activity levels across our logistics businesses forced a 2015 assessment to reduce structural costs and enhance competitiveness. As a result on the 1st July 2015, in the face of significantly reduced marine project charters and reduced liner margins in the face of competition for limited cargos, the group merged its shipping interests together with the sale of Steamships Coastal Shipping to Consort Express Lines. The combination targets efficiency alignment and synergistic cost savings in the competitive economic environment.

Consort Express Lines had to effect a painful short notice move from its Port Moresby main wharf to Motukea in September 2015 following PNG Ports acquisition of the same, whilst the long awaited and delayed completion of the 1st stage Lae Tidal Basin and redevelopment of the Kimbe wharf brought much needed congestion relief to shipping liner operations towards the latter part of the year.

The investment in two larger capacity 8,000 dwt vessels (Gazelle Coast and Bougainville Coast) at the end of 2014 and early 2015 has enabled improved and more reliable scheduling, despite congestion challenges. Consort also continues to invest in the expansion and upgrading of its container fleet with 2,000 new boxes delivered in 2015.

As in 2014, it was a challenging year for Project Charters as demand for landing craft was weak with the continued fall in exploratory activity for resource companies as a result of weakening oil prices. This was particularly disappointing given the anticipated developments on the Papuan LNG, Pn'yang, Stanley and Frieda projects, and the division's 2014 investment in new shallow draft and double bottom capacity for the same. The El Nino weather event started to be felt in July 2015 and almost immediately Ok Tedi moved their operations into care and maintenance mode, substantially impacting the economy of Kiunga. Our 'Kiunga Chief' remained employed but spent several months stranded on the Fly River, as did certain of our liner vessels, as water levels dropped; relief has only come in early 2016. The Directors nonetheless remain confident that the division is well placed to capitalise on demand as it manifests and pleasingly as the year ended we saw our first vessel go on charter to Total.

Stevedoring tonnages for its associates were broadly level on 2014 with cost savings delivering an overall better contribution.

The year culminated with the retirement of a long serving General Manager and the appointment of a new General Manager from his previous role as Chief Operating Officer and architect of the shipping merger.

PACIFIC TOWING

Pacific Towing is the leading provider of harbour towage and mooring services in PNG and offers coastal and ocean towage services. It also retains a fast responder salvage capability complemented by a comprehensive range of commercial dive services. As an ancillary service the company also provides life raft leasing & servicing and is developing fire services capability.

Pacific Towing is headquartered in Port Moresby and operates 11 tugs and 12 associated support vessels, in five ports across PNG (Port Moresby, Lae, Rabaul, Kimbe and Madang). Dedicated harbour towage services were extended to the Solomon Islands in 2013 through a newly formed subsidiary company operating in Honiara.

Pacific Towing experienced a 21% decline in its principal harbour towage jobs, but positive non-harbour towage, salvage and diving activity meant that the division posted a respectable result.

The division enhanced its salvage capability at the start of 2015 through a cooperation agreement with Perrott Salvage, and acquired the life raft sales & servicing business of Steamships Coastal Shipping mid-year to which expanded services are now being offered. A work experience program has also been developed with Hong Kong Salvage & Towage which will see two employees placed for a month in Hong Kong in early 2016. Pacific Towing's divers likewise attend the Professional Diving Academy in Sydney.

During 2015 one salvage (POAVOSA WISDOM) was settled albeit the same was already materially accrued within the fair value accounting of the 50% Svitzer acquisition in late 2013. In 2015 a further three salvages were responded to (HELENE RICKMERS, FOXHOUND and TAO MARINER) which when settled are expected to realise a profit of approximately K3 million.

At the end of 2015 Pacific Towing secured the purchase of a 62tbp tug, KEERA, to position the business with Puma Fuels for their intended introduction of Suezmax vessels, while also increasing capacity for salvages and long haul towage opportunities.



TRANSPORT & PORT SERVICES

During 2015 the group combined the management of its transport and port services interests together again with the objective of securing efficiency alignment and synergistic cost savings in the competitive economic environment.

EAST WEST TRANSPORT (EWT)

EWT is one of the country's main multifaceted transport and logistics companies with a presence in Lae, Port Moresby, Kimbe, Rabaul, Madang, Wewak and Kavieng. The division has a sizable fleet of prime movers, heavy trucks, light trucks, forklifts and reach stackers ranging from 2.5 to 45 tons in capacity. All equipment is supported by localised workshop facilities, safety and emergency vehicles and in house training programs.

EWT operates across a wide spectrum of transportrelated activities including bulk fuel, containerised cargoes, bulk grain, sawdust and coffee along with break-bulk cargoes and depot services such as equipment hire, warehousing and yard storage. EWT also offers a licensed customs cargo clearance service in Lae and Port Moresby. The Division capitalises on its close relationship with its sister shipping company by offering specialised project solutions for the mining, oil and gas sectors.

JV PORT SERVICES (JVPS)

Our eight JVPS businesses offer a full range of stevedoring and handling facilities. They operate in the ports of Port Moresby, Lae, Alotau, Oro, Madang, Kimbe, Kavieng and Kiunga. With a fleet of specialist equipment the businesses handle all types of containers, as well as project cargo, breakbulk, RO-RO, LO-LO and grains. Local trucking businesses are also operated at several locations. The stevedoring companies are joint ventures between Steamships and local landowner groups at the respective ports. Each joint venture employs a local workforce and is structured in a manner so that a share of earnings is able to filter back into the community.

As reported last year in early 2015 a decision was taken to close the Highlands Highway operations of East West Transport due to over overcapacity and unsustainable margins. Consequently in May 2015 the residual transport business, which focuses on customs clearances, town cartage and fuel distribution in seven locations was merged with that of the eight Steamships Joint Venture Port Services businesses to form a new combined division called Transport and Port Services (together operating in ten locations, seven being complementary).

Competition in the transport market remains fierce with the ongoing excess of equipment; this was exacerbated in the year by certain traditionally Lae based transport operators establishing a presence in Port Moresby. The Kimbe operation was as expected also negatively affected by a reduction in fertiliser imports for 2015 as palm oil growers sought to reduce input costs.

JV Port Services volumes remained broadly static in 2015, however, the business faces uncertainty in respect of the International Terminal Operator concession tender issued by PNG Ports in the latter part of the year. JV Port Services were, in our and our joint venture land owner partners' view, unfairly excluded despite many decades of service to PNG at comparable international efficiency and tariff rate levels under challenging infrastructure circumstances. The business now foresees a junior partnership role in these ports alongside an overseas operator.

The division moves into 2016 with a formidable array of experience through a strong, well trained employee base of 1,300 staff and a significant range of fit for purpose equipment, and thus is well placed to meet the challenges head on.

REVIEW OF OPERATIONS - PROPERTY

CORAL SEA HOTELS

Coral Sea Hotels (CSH) operates nine hotel and apartment complexes offering full hotel facilities and serviced apartments as well as extensive meeting, conference and banqueting facilities.

CSH remains the largest hotel group in PNG, offering 646 hotel rooms and 135 apartments. The Group comprises the Grand Papua Hotel, the Gateway Hotel and Apartments, the Ela Beach Hotel and Whittaker Apartments in Port Moresby; the Huon Gulf Hotel and Apartments and Melanesian Hotel and Apartments in Lae; the Highlander Hotel and Apartments in Mount Hagen; the Bird of Paradise Hotel and Apartments in Goroka, and the Coastwatchers Hotel in Madang.

Margin declined as average revenue per available asset for both rooms and apartments declined 6% and 7% respectively on the prior year with the impact of a slower economy on business travel, growing competition in Port Moresby and Lae, budget constraints on government department expenditure and reduced consumer discretionary spend in restaurants all being contributory factors. The Port Moresby hotels did however benefit from the Steamships Gold sponsorship of the Pacific Games and designation as "Preferred Accommodation Provider of the Event".

Investment was maintained in the upgrade of room standards, Project Cambridge, with the Ela Beach Hotel being the initial beneficiary. The project will be extended to the Gateway through 2016 and then to other properties.

Investment in complementary food & beverage facilities saw the opening of the Grand Papua Douglas Street Café mid-year and the Jacksons Bar & Gaming in early 2016. In addition Coral Sea Hotels is partnering with the Ok Tedi Development Foundation to build and operate a new 45 bed hotel (the Cassowary) in Kiunga due to open in 2017.

Significant investment continues in staff training to enhance the quality of service offering for customers, together with the introduction of a website booking engine and a free wi-fi service through most of the division's hotels in the year. A Pacific Privilege membership scheme was launched mid-year with strong uptake. A number of 2015 World Luxury Hotel Awards in the Australasia and Oceania category are testament to all these initiatives.

Plans for 2016 onwards include redevelopment of the Melanesian and Huon Gulf Hotels in Lae, extensions for the Highlander Hotel in Mt Hagen and a new restaurant outlet for the Grand Papua Hotel. The year is expected to remain competitive, especially in Port Moresby with the opening of a new Hotel mid-year.



PACIFIC PALMS PROPERTY

Pacific Palms Property is one of the largest and most dynamic property developers in PNG. The Division provides residential, commercial, retail and industrial property throughout the country.

Pacific Palms Property has two separate streams of business activity. The development team manages land acquisition, investment assessment and construction management, while the lettings team manages marketing, tenant placements, rental collections and property maintenance.

Building and land assets are located in Port Moresby, Lae, Madang, Wewak, Goroka, Mt Hagen, Popondetta and Rabaul. The Division currently holds a total lettable space (inclusive of its joint venture arrangements) of 25,488m² of commercial property, 193,184m² of industrial property, 36,949m² of retail property and 160 residential townhouses and apartments.

In recent years Pacific Palms Property has focused investment in developments of scale and quality in good strategic locations. These attributes have largely positioned the business to ride out stresses created by over-supply in some property sectors in Port Moresby and consequently revenues held firm in 2015.

Residential rates continue to compress but occupancy for Pacific Palms remains strong reflecting the quality of product, especially the new Windward East apartments which remained full throughout the year. A refurbishment of the original Windward West apartments is nearing completion which will see 26 upgraded apartments back in the market by early 2016.

The Retail category was steady throughout the year except for the unfortunate electrical fire that broke out in our new Central Waigani development in July 2015 with extensive damage to the rear of the property; both the build and loss of profits are fully insured and a rebuild should be completed by the end of 2016.

In the Industrial category at the end of 2015 a second phase development at Baruni was completed, together with a refurbishment of the initial phase that was damaged in early year civil unrest – when the new coastal and Gerehu link roads are completed, together with the continuing port move to Motukea, it is anticipated this will become an increasingly attractive location. During the year the government 'commandeered' a significant proportion of our Coastal Wharf facility for the new Paga Hill ring road development for which compensation is expected.

The Commercial category saw the commissioning in June 2015 of our joint venture Harbourside Development and by the end of 2015 a 99% occupancy had been secured for both commercial and food & beverage outlets, albeit the latter have been slow to complete fit outs. Within this development Pacific Palms launched its own short stay and serviced offices offering daily, weekly and monthly options including administrative services.

Prospects for 2016 are expected to be relatively stable for all categories albeit demand for older residential units is expected to remain under pressure and leasing of industrial units in Baruni will likely be slow until road works are complete. A selective disposal of less strategic properties is being undertaken and the division is partnering in two joint ventures to develop mixed use retail/commercial centres in Madang and Hagen to open in mid-2016 and the end of 2017 respectively. The Directors are also considering plans to commence a complementary Harbourside South development.

REVIEW OF OPERATIONS - COMMERCIAL

LAGA INDUSTRIES

Headquartered in Lae, Laga Industries is one of PNG's largest consumer goods businesses manufacturing and distributing ice creams, vegetable oils, drink powders, condiments and spirits.

Brands include Gala Ice Cream, distributed from the Gala Parlours found in most leading retail supermarkets, Laga and Highlands Meadow oils, Kools drinking powders, and Trade Winds spirits including popular ready-to-drink (RTD) premixed beverages. Laga Industries also bottles pure drinking water.

Operationally, the Division has a fully integrated production facility in Lae and has a freezer and dry goods distribution facility in Port Moresby, with sales offices in Madang, Wewak, Goroka, Mt Hagen, Kimbe, Kavieng, Rabaul and Buka.

Laga Industries saw a significant turnaround in fortunes following the appointment of a new General Manager who oversaw a 'back to basics' approach and the completion of an ice cream production facility transformation with a K10 million investment in a new plant and freezer capacity. Aside from securing a significant gross margin improvement through improved formulation this doubled ice cream production capacity to become the largest facility in the Pacific, setting a positive sales and distribution challenge for 2016.

The Food services category continued to perform well with line extensions under review.

Vegetable oil is a commoditised product but Laga's Highlands Meadow Grand continues to command loyalty; the strategy to cease domestic bottling and transition to overseas sourcing finally bedded down in the year with out-of-stocks only arising due to foreign exchange issues. 2016 sees the introduction of a second supplier to diversify risk.

A divestment of the Trade Winds business failed at the end of 2015 and management are now reviewing alternative options.

Aside from continuing unreliable power and telecommunications, the overhead base of the business was significantly cut through the year, helping the division in the face of increased competition.

While the division remains short of producing the returns desired for the shareholders, 2015 was an important step in re-establishing the business as PNG's premier consumer goods operator.

2016 is expected to see a continuing tight consumer market and thus modest growth is anticipated, however, new product development and production efficiency opportunities will be pursued across all areas and investment in physical and human assets will achieve these.

COLGATE PALMOLIVE

Steamships holds a 50 per cent beneficial interest in Colgate-Palmolive (PNG) Ltd (Colgate), a company that markets and distributes oral, personal, home and fabric care products in PNG. Joint control is exercised by the board however day to day management is performed by Colgate-Palmolive Australia.

Colgate Palmolive, a PNG joint venture, saw improved trade volumes in Oral, Personal and Fabric Care categories, with only the Home Care category seeing sales compression. Margins improved principally with declining soap chip costs.

A continuing improvement in in-store execution and an

enhanced distribution presence in second tier markets had a positive impact on sales. The division continued to strengthen supply chain processes and stock control avoiding product availability problems seen in past years. Marketing focus was maintained on consumer education programmes in all media to promote the health benefits of oral and personal hygiene. The "Bright Smiles, Bright Futures" campaign for Colgate toothpaste involved a direct interaction between Colgate Palmolive's oral health ambassadors and 245,000 consumers (the majority being schoolchildren) across PNG, up from 146,000 in 2014.

Like Laga Industries 2016 is expected to see a continuing tight consumer market and thus modest growth is anticipated.

SUSTAINABILITY

Steamships remains committed to the principles of Sustainable Development. Our People remain our key asset and focus on their health, safety and security is paramount in all we do.

Steamships will continue to invest in the training and development of its staff despite the slower economy. We intend to be well positioned for when the economy regathers steam and our team can continue to grow Steamships.

We continue to promote community engagement initiatives and are acutely aware of the need to minimise

our environmental footprint. We continue for a second year to report against the Global Reporting Initiative measures at the C level.

Steamships' full annual Sustainability Report can be found at http://www.steamships.com.pg/sustainability/sustainability-reporting

CORPORATE GOVERNANCE

Steamships and its Board are committed to achieving and demonstrating the highest standards of corporate governance and ethical behaviour, and they expect these standards from all employees. The Group believes that the maximisation of long term returns to shareholders is best achieved by acting in a socially responsible manner that recognises the interests of community stakeholders.

Steamships is committed to:

- Ensuring the safety and wellbeing of employees and others with whom the Group has contact;
- Providing high-quality products and services to meet customers' needs;
- Maintaining high standards of business ethics and corporate governance; and
- Promoting sustainable business practice.

Steamships reports against the Australian Stock Exchange (ASX) recommendations by addressing each key principle in the order it is listed in the ASX guidelines. Each section

addressing a key principle includes references to relevant information that appears elsewhere in the 2015 Annual Report or on the Steamships' website.

Steamships believes it complied with the Australian Stock Exchange Corporate Governance Principles (the third edition) during the twelve months ended 31 December 2015, except where noted in the annual Corporate Governance Report.

Steamships' full annual Board approved Corporate Governance Report can be found at http://www.steamships.com.pg/aboutus/corporategoverance

STATEMENTS OF COMPREHENSIVE INCOME

Steamships Trading Company Limited Year Ended 31 December 2015 (Amounts in Kina 000's)

	Consolidated		Parent Entity		
	Note	2015	2014	2015	2014
Continuing Operations					
Revenue	3(a)	773,535	879,267	38,044	78,347
Other income	3(a)	48,285	11,674	5,432	21,568
Operating expenses	3(b)	(660,082)	(730,630)	(4,142)	(4,706)
OPERATING PROFIT		161,738	160,311	39,334	95,209
Finance income/(costs) - net	3(e)	(25,696)	(28,808)	72	417
Share of profit of associates and joint ventures	4(b)	3,062	3,844	-	
PROFIT BEFORE INCOMETAX		139,104	135,347	39,406	95,626
Income tax expense	5(a)	(37,710)	(37,295)	(519)	(70)
PROFIT FROM CONTINUING OPERATIONS		101,394	98,052	38,887	95,556
Profit after tax from discontinued operations	24	-	2,093	-	-
TOTAL COMPREHENSIVE INCOME FOR THE YEAR*		101,394	100,145	38,887	95,556
Attributable to:					
Non-controlling interests		2,415	11,490	-	-
Shareholders		98,979	88,655	38,887	95,556
		101,394	100,145	38,887	95,556
Basic and Diluted Earnings per share					
Continuing & discontinued (toea)	3(f)	319t	286t		
Continuing (toea)	3(f)	319t	279t		

^{*}There is no other comprehensive income for the consolidated group or the parent entity.

These Statements of Comprehensive Income are to be read in conjunction with the accompanying notes.

STATEMENT OF CHANGES IN EQUITY

Steamships Trading Company Limited Year Ended 31 December 2015 (Amounts in Kina 000's)

	Share Capital	Retained Earnings	Other Reserves	Total Capital & Reserves	Non- Controlling Interest	Total Equity
BALANCE AT 1 JANUARY 2014	24,200	698,771	(8,994)	713,977	22,907	736,884
Profit for the year	-	88,655	-	88,655	11,490	100,145
Dividends paid 2014	-	(66,668)	-	(66,668)	(3,624)	(70,292)
BALANCE AT 31 DECEMBER 2014	24,200	720,758	(8,994)	735,964	30,773	766,737
Profit for the year	-	98,979	-	98,979	2,415	101,394
Dividends paid 2015	-	(48,062)	-	(48,062)	(2,795)	(50,857)
Equity adjustment due to deconsolidation	-	2,206	-	2,206	17,122	19,328
BALANCE AT 31 DECEMBER 2015	24,200	773,881	(8,994)	789,087	47,515	836,602

This Statement of Changes in Equity is to be read in conjunction with the accompanying notes.

No Statement of Changes in Equity is presented for the Parent Entity as the only movement in equity is represented by the retained earnings as shown in the statement of comprehensive income and dividend movements as reflected above for the Group.

There is no other comprehensive income.

BALANCE SHEETS

Steamships Trading Company Limited As At 31 December 2015 (Amounts in Kina 000's)

	Conso		olidated	Parei	Parent Entity	
	Note	2015	2014	2015	2014	
Current assets						
Cash and cash equivalents	6	11,538	15,273	1,660	765	
Trade and other receivables	7	147,830	160,551	1,705	3,376	
Inventories	8	41,008	37,060	-	-	
Loans to related companies	9	159,755	_	-	-	
		360,131	212,884	3,365	4,141	
Non-current assets						
Property, plant and equipment	10	731,596	714,630	26,160	26,820	
Investment properties	11	341,359	400,493	-	-	
Investments in related companies	4(a)	36,458	33,193	195,360	128,319	
Loans to related companies	9	40,349	153,595	5,712	5,712	
Intangible assets	12	80,491	80,491	-	-	
Deferred tax assets	5(c)	36,914	33,521	182	701	
		1,267,167	1,415,923	227,414	161,552	
TOTAL ASSETS		1,627,298	1,628,807	230,779	165,693	
Current liabilities						
Trade and other payables	13	89,456	101,181	_	17	
Provisions for other liabilities and charges	14	9,970	12,411	_	-	
Loans from related companies	9	26,690	13,579	182,592	108,110	
Loan from minority shareholder	15	22,933	17,615	, _	-	
Borrowings	15	390,836	42,014	_	-	
Income tax payable	5(e)	1,407	3,821	_	_	
	5 (5)	541,292	190,621	182,592	108,127	
Non-current liabilities			,		,	
Deferred tax liabilities	5(c)	33,426	32,106	-	_	
Provisions for other liabilities and charges	14	11,770	11,836	_	-	
Borrowings	15	204,208	627,507	_	-	
		249,404	671,449	-	-	
TOTAL LIABILITIES		790,696	862,070	182,592	108,127	
NET ASSETS		836,602	766,737	48,187	57,566	
EQUITY						
Issued capital	16	24,200	24,200	24,200	24,200	
Reserves	. 0	764,887	711,764	23,987	33,366	
Capital and reserves attributable to the		,	,	,	22,200	
Company's shareholders		789,087	735,964	48,187	57,566	
Non-controlling interests		47,515	30,773	-	-	
TOTAL EQUITY		836,602	766,737	48,187	57,566	

These Balance Sheets are to be read in conjunction with the accompanying notes.

For and on behalf of the Board:

G.L. Cundle Chairman P.W. Langslow Managing Director

31 March 2016

STATEMENTS OF CASH FLOWS

Steamships Trading Company Limited Year Ended 31 December 2015 (Amounts in Kina 000's)

		Conso	lidated	Parent Entity		
	Note	2015	2014	2015	2014	
CASH FLOWS FROM OPERATING ACTIVITIES						
Receipts from customers		797,587	933,365	1,966	2,303	
Payments to suppliers and employees		(525,266)	(631,622)	(2,148)	(2,288	
Interest received		13,952	91	72	417	
Interest and other finance costs paid		(41,194)	(28,899)	-	-	
Income tax paid	5(e)	(42,258)	(50,423)	-		
Net cash provided by/(used in) operating activities	18	202,821	222,512	(110)	432	
CASH FLOWS FROM INVESTING ACTIVITIES						
Purchase of property, plant & equipment		(108,116)	(201,328)	-	(610	
Proceeds from sales of property, plant & equipment		8,608	11,414	-	-	
Loans repaid/(extended) to associated companies		13,219	(50,494)	11,024	(46,164	
Dividends received		5,067	2,122	38,044	78,337	
Proceeds from sale of subsidiary		-	28,967	-	34,795	
Net cash (used in)/provided by investing activities		(81,222)	(209,319)	49,068	66,358	
CASH FLOWS FROM FINANCING ACTIVITIES						
Proceeds from borrowings		9,208	92,626	-	-	
Repayments of borrowings		(75,612)	(16,490)	-	-	
Dividends paid		(50,857)	(70,292)	(48,063)	(66,668	
Net cash (used in)/ provided by financing activities		(117,261)	5,844	(48,063)	(66,668	
NET INCREASE IN CASH HELD		4,338	19,037	895	122	
NET CASH AT BEGINNING OF THE YEAR		(10,941)	(29,978)	765	643	
NET CASH AT END OF THE YEAR		(6,603)	(10,941)	1,660	765	
CASH COMPRISES:						
Cash and cash equivalents	6	11,538	15,273	1,660	765	
Bank overdrafts	15	(18,141)	(26,214)	-	-	

These Statements of Cash Flows are to be read in conjunction with the accompanying notes.

Steamships Trading Company Limited Year Ended 31 December 2015 (Amounts in Kina 000's)

1. Summary of significant accounting policies

The Company is a company limited by shares and is incorporated and domiciled in Papua New Guinea.

These Group consolidated financial statements were authorised for issue by the Board of Directors on 31 March 2016.

The Board of Directors has the power to amend the financial statements after their issue.

The financial statements have been prepared in accordance with International Financial Reporting Standards ("IFRS").

Changes in accounting policy and disclosures

 Standards, amendment and interpretations effective in the year ended 31 December 2015

The following new standards and amendments were applicable for the first time during the accounting period beginning 1 January 2015, but did not have a significant impact.

- Annual improvements 2012 (effective 1 July 2014) makes minor changes to IFRS 2, IFRS 3, IFRS 8, IFRS 13, IAS 16, IAS 37 and IAS 39.
- Annual improvements 2013 (effective 1 July 2014) makes minor changes to IFRS 1, IFRS 3, IFRS 13 and IAS 40.
- New standards, amendment and interpretations issued but not yet effective for the year ended 31 December 2015 or adopted early

A number of new standards, amendments and interpretations to existing standards have been published and are mandatory for the entity's accounting periods beginning on or after 1 January 2016 or later periods, but the entity has not early adopted them. None of these is expected to have a significant effect in the consolidated financial statements, but their potential full impact has yet to be assessed.

- Amendment to IFRS 11 "Joint arrangements" on acquisition of an interest in a joint operation (effective 1 January 2016). These amendments provide new guidance on how to account for the acquisition of an interest in a joint operation that constitutes a business.
- Amendments to IAS 27 "Separate financial statements" on the equity method (effective 1 January 2016). These amendments allow entities to use the equity method to account for investments in subsidiaries, joint ventures and associates in their separate financial statements.

- Amendments to IFRS 10 "Consolidated financial statements" and IAS 28 "Investments in associates and joint ventures" (original effective date of 1 January 2016 now postponed) in relation to the sale or contribution of assets between an investor and its associate or joint venture. The main consequence of the amendments is that a full gain or loss is recognised when a transaction involves a business (whether it is housed in a subsidiary or not). A partial gain or loss is recognised when a transaction involves assets that do not constitute a business, even if these assets are housed in a subsidiary.
- Annual improvements 2014 (effective 1 January 2016) makes minor changes to IFRS 5, IFRS 7, IAS 19, and IAS 34.
- Amendments to IAS 1 "Presentation of Financial Statements" (effective 1 January 2016) clarify guidance in IAS 1 on materiality and aggregation, the presentation of subtotals, the structure of financial statements and the disclosure of accounting policies. The amendments form a part of the IASB's Disclosure Initiative, which explores how financial statement disclosures can be improved.
- Amendment to IFRS 10 and IAS 28 (effective 1 January 2016) on investment entities applying the consolidation exemption. The amendments to IFRS 10 clarify that the exception from preparing consolidated financial statements is available to intermediate parent entities which are subsidiaries of investment entities. The exception is available when the investment entity parent measures its subsidiaries at fair value. The amendments to IAS 28 allow an entity which is not an investment entity, but has an interest in an associate or joint venture which is an investment entity, a policy choice when applying the equity method of accounting.
- IFRS 15 "Revenue from contracts with customers" (effective 1 January 2018) is a converged standard from the IASB and FASB on revenue recognition. The standard will improve the financial reporting of revenue and improve comparability of the top line in financial statements globally.
- IFRS 9, "Financial Instruments" (effective 1 January 2018) replaces the guidance in IAS 39 with a standard that is less complex and principles based. The new standard addresses the classification, measurement and derecognition of financial assets and financial liabilities, relaxes the requirements for hedge accounting and introduces an expected credit losses model that replaces the current incurred loss impairment model.

Steamships Trading Company Limited Year Ended 31 December 2015 (Amounts in Kina 000's)

• IFRS 16, "Leases" (effective 1 January 2019) replaces IAS 17 "Leases" and removes the classification of leases as either operating or finance leases, treating all leases as finance leases. All leases will be brought onto the balance sheet except for leases less than 12 months or leases of low-value assets.

There are no other IFRS's or IFRIC interpretations that are not yet effective that would be expected to have a material impact on the Group.

(a) Basis of preparation

The consolidated financial statements of the Group have been prepared in accordance with International Financial Reporting Standards (IFRS) and IFRIC interpretations. The consolidated financial statements have been prepared under the historical cost convention as modified by financial assets and liabilities at fair value through profit and loss.

The preparation of financial statements in conformity with IFRS requires the use of certain critical accounting estimates. It also requires management to exercise its judgement in the process of applying the Group's accounting policies. The areas involving a higher degree of judgement or complexity, or areas where assumptions and estimates are significant to the consolidated financial statements are disclosed in note 1 (z).

(b) Foreign currency

The Company's functional and presentation currency is the Papua New Guinea Kina. Transactions in foreign currencies have been translated into the functional currency at rates ruling at the date of the transaction. Amounts payable to and by the Group in foreign currencies have been translated to the functional currency at rates of exchange ruling at the year end. Gains and losses arising from movements in foreign exchange rates are recognised in the statement of comprehensive income when they arise.

(c) Principles of consolidation

(i) Subsidiaries

The consolidated financial statements incorporate the assets and liabilities of all subsidiaries of the Steamships Trading Company Limited as at 31 December 2015 and the results of all subsidiaries for the year then ended. Steamships Trading Company Limited and its subsidiaries together are referred to as the Group or the consolidated entity.

Subsidiaries are all entities over which the Group

has control that is when the Group is exposed to or has rights to, variable returns from its involvement with the entity and has the ability to affect those returns through its power over the entity.

Subsidiaries are fully consolidated from the date on which control is transferred to the Group. They are de-consolidated from the date that control ceases.

The acquisition method of accounting is used to account for business combinations by the Group (refer to note 1d).

Intercompany transactions, balances and unrealised gains on transactions between group companies are eliminated. Unrealised losses are also eliminated unless the transaction provides evidence of the impairment of the asset transferred. Accounting policies of subsidiaries have been changed where necessary to ensure consistency with the policies adopted by the Group.

Non-controlling interests in the results and equity of subsidiaries are shown separately in the consolidated statement of comprehensive income, statement of changes in equity and balance sheet respectively.

(ii) Associates

Associates are all entities over which the Group has significant influence but not control generally accompanying a shareholding of between 20% and 50% of the voting rights. Investments in associates are accounted for using the equity method of accounting, after initially being recognised at cost. The Group's investment in associates includes goodwill identified on acquisition (refer to note 13).

The Group's share of its associates' post-acquisition profits or losses is recognised in profit or loss, and its share of post-acquisition other comprehensive income is recognised in other comprehensive income. The cumulative post-acquisition movements are adjusted against the carrying amount of the investment. Dividends receivable from associates are recognised as a reduction in the carrying amount of the investment.

When the Group's share of losses in an associate equals or exceeds its interest in the associate, including any other unsecured long-term receivables, the Group does not recognise further losses, unless it has incurred obligations or made payments on behalf of the associate.

Steamships Trading Company Limited Year Ended 31 December 2015 (Amounts in Kina 000's)

Unrealised gains on transactions between the Group and its associates are eliminated to the extent of the Group's interest in the associates. Unrealised losses are also eliminated unless the transaction provides evidence of an impairment of the asset transferred. Accounting policies of associates have been changed where necessary to ensure consistency with the policies adopted by the Group.

(iii) Joint ventures

Joint venture entities

The interest in a joint venture is accounted for using the equity method after initially being recognised at cost as for associates.

(iv) Changes in ownership interests

The Group treats transactions with non-controlling interests that do not result in a loss of control as transactions with equity owners of the Group. A change in ownership interest results in an adjustment between the carrying amounts of the controlling and non-controlling interests to reflect their relative interests in the subsidiary. Any difference between the amount of the adjustment to non-controlling interests and any consideration paid or received is recognised in a separate reserve within equity attributable to shareholders.

When the Group ceases to have control or significant influence, any retained interest in the entity is re-measured to its fair value with the change in carrying amount recognised in profit or loss. This fair value becomes the initial carrying amount for the purposes of subsequently accounting for the retained interest as an associate or financial asset. In addition, any amounts previously recognised in other comprehensive income in respect of that entity are accounted for as if the Group had directly disposed of the related assets or liabilities. This may mean that amounts previously recognised in other comprehensive income are reclassified to profit or loss.

If the ownership interest in a jointly-controlled entity or an associate is reduced but significant influence is retained, only a proportionate share of the amounts previously recognised in other comprehensive income are reclassified to profit or loss where appropriate.

(d) Business combinations

The acquisition method of accounting is used to account for all business combinations, regardless of whether equity instruments or other assets are acquired. The consideration transferred for

the acquisition of a subsidiary comprises the fair values of the assets transferred, the liabilities incurred and the equity interests issued by the Group. The consideration transferred also includes the fair value of any asset or liability resulting from a contingent consideration arrangement and the fair value of any pre-existing equity interest in the subsidiary. Acquisitionrelated costs are expensed as incurred. Identifiable assets acquired and liabilities and contingent liabilities assumed in a business combination are measured initially at their fair values at the acquisition date. On an acquisitionby-acquisition basis, the Group recognises any non-controlling interest in the acquiree either at fair value or at the non-controlling interest's proportionate share of the acquiree's net identifiable assets.

The excess of the consideration transferred, the amount of any non-controlling interest in the acquiree and the acquisition date fair value of any previous equity interest in the acquiree over the fair value of the Group's share of the net identifiable assets acquired is recorded as goodwill. If those amounts are less than the fair value of the net identifiable assets of the subsidiary acquired and the measurement of all amounts has been reviewed, the difference is recognised directly in determining profit or loss as a bargain purchase.

Where settlement of any part of cash consideration is deferred, the amounts payable in the future are discounted to their present value as at the date of exchange. The discount rate used is the entity's incremental borrowing rate, being the rate at which a similar borrowing could be obtained from an independent financier under comparable terms and conditions.

Contingent consideration is classified either as equity or a financial liability. Amounts classified as a financial liability are subsequently remeasured to fair value with changes in fair value recognised in profit or loss.

(e) Revenue recognition

The Group recognises revenue when the amount of revenue can be reliably measured, it is probable that future economic benefits will flow to the entity and specific criteria have been met for each of the Group's activities as described below. The Group bases its estimates on historical results, taking into consideration the type of customer, the type of transaction and the specifics of each arrangement.

Steamships Trading Company Limited Year Ended 31 December 2015 (Amounts in Kina 000's)

Revenue is recognised for the major business activities as follows:

Sale of goods - Revenue from the sale of goods is recognised when the entity sells a product to the customer and all significant risks and rewards have been transferred.

Services - Service revenue is recognised when the service has been rendered.

Freight - Freight revenue is recognised as the service has been provided.

Interest income - Interest income is recognised using the effective interest method.

Dividend income - Dividends are recognised when the right to receive payment is established.

Rental income - Rental income is recognised on a straight line basis over the term of the lease.

(f) Income tax

The income tax expense or benefit for the period is the tax payable on the current period's taxable income based on the notional income tax rate adjusted by changes in deferred tax assets and liabilities attributable to temporary differences between the tax bases of assets and liabilities and their carrying amounts in the financial statements, and to unused tax losses.

Deferred income tax is provided in full, on temporary differences arising between the tax bases of assets and liabilities and their carrying amounts in the financial statements. Currently enacted tax rates are used in the determination of deferred income tax. Deferred tax assets are recognised to the extent that it is probable that the future taxable profit will be available, against which the temporary differences can be utilised.

(g) Cash and cash equivalents

For the purpose of the statement of cash flows, cash and cash equivalents includes cash on hand, deposits held at call with banks and Treasury Bills with a maturity less than 90 days. Bank overdrafts are shown in current liabilities in the statement of financial position.

(h) Receivables

Trade receivables are amounts due from customers for merchandise sold or services provided in the ordinary course of business. There are classified as current assets if collection is expected within one year. Receivables are recognised initially at fair value and subsequently measured at amortised cost using the effective interest method, less provision for impairment. A provision is established when there is objective

evidence that the Group will not be able to collect all amounts due according to the original terms of receivables.

(i) Inventories

Inventories are valued at the lower of cost and net realisable value. In general, cost is determined on the weighted average basis and, where appropriate, includes a proportion of variable overhead expenditure. Net realisable value is the estimated selling price in the ordinary course of business, less applicable variable selling costs.

(j) Non-current assets held for resale

Non-current assets (or disposal groups) are classified as held for sale if their carrying amount will be recovered principally through a sale transaction rather than through continuing use and a sale is considered highly probable. They are measured at the lower of their carrying amount and fair value less costs to sell, except for assets such as deferred tax assets, assets arising from employee benefits, financial assets and contractual rights under insurance contracts, which are specifically exempt from this requirement.

An impairment loss is recognised for any initial or subsequent write down of the asset (or disposal group) to fair value less costs to sell. A gain is recognised for any subsequent increases in fair value less costs to sell of an asset (or disposal group), but not in excess of any cumulative impairment loss previously recognised. A gain or loss not previously recognised by the date of the sale of the non-current asset (or disposal group) is recognised at the date of derecognition.

Non-current assets (including those that are part of a disposal group) are not depreciated or amortised while they are classified as held for sale. Interest and other expenses attributable to the liabilities of a disposal group classified as held for sale continue to be recognised.

Non-current assets classified as held for sale and the assets of a disposal group classified as held for sale are presented separately from the other assets in the balance sheet. The liabilities of a disposal group classified as held for sale are presented separately from other liabilities in the balance sheet.

A discontinued operation is a component of the entity that has been disposed of or is classified as held for sale and that represents a separate major line of business or geographical area of

Steamships Trading Company Limited Year Ended 31 December 2015 (Amounts in Kina 000's)

operations, is part of a single coordinated plan to dispose of such a line of business or area of operations, or is a subsidiary acquired exclusively with a view to resale. The results of discontinued operations are presented separately in the income statement.

(k) Financial assets

Classification

The Group classifies its financial assets in the following categories: at fair value through profit or loss and loans and receivables. The Group does not hold any held to maturity investments or available for sale financial assets. The classification depends on the purpose for which the financial assets were acquired. Management determines the classification of its financial assets at initial recognition.

(i) Financial assets at fair value through profit or loss

Financial assets at fair value through profit or loss are financial assets held for trading. A financial asset is classified in this category if acquired principally for the purpose of selling in the short term. Derivatives are also categorised as held for trading unless they are designated as hedges. Assets in this category are classified as current assets.

(ii) Loans and receivables

Loans and receivables are non-derivative financial assets with fixed or determinable payments that are not quoted in an active market. They are included in current assets, except for maturities greater than 12 months after the balance sheet date. These are classified as non-current assets. The Group's loans and receivables comprise 'trade and other receivables' and 'cash and cash equivalents' in the balance sheet.

Recognition and measurement

Regular purchases and sales of financial assets are recognised on the trade date – the date on which the Group commits to purchase or sell the asset.

Financial assets carried at fair value through profit or loss are initially recognised at fair value, and transaction costs are expensed in the income statement. Financial assets are derecognised when the rights to receive cash flows from the investments have expired or have been transferred and the Group has transferred substantially all risks and rewards of ownership. Loans and receivables are carried at amortised cost using the effective interest method.

Gains or losses arising from changes in the fair value of the 'financial assets at fair value through profit or loss' category are presented in the income statement within 'other (losses)/gains – net' in the period in which they arise. Dividend income from financial assets at fair value through profit or loss is recognised in the income statement as part of other income when the Group's right to receive payments is established.

The Group assesses at each balance sheet date whether there is objective evidence that a financial asset or a group of financial assets is impaired. Impairment testing of trade receivables is described in note 1(h).

(I) Property, plant and equipment

All property, plant and equipment are initially recorded at cost. Borrowing costs directly attributable to the acquisition or construction of qualifying assets are added to the cost of those assets until the assets are ready for their intended use. Depreciation is calculated on the straightline method to write off the cost of each asset to their residual values using the below rates which is reflective of their estimated useful life as follows:

Land and buildings 0 - 10% Ships 5 - 10% Plant and fittings 10 - 33% Motor vehicles 20 - 33%

Where the carrying amount of an asset is greater than its estimated recoverable amount, it is written down immediately to its recoverable amount. Gains and losses on disposal of property, plant and equipment are determined by reference to their carrying amount and are taken into account in determining operating profit.

Subsequent costs are included in the asset's carrying amount or recognised as a separate asset, as appropriate, only when it is probable that future economic benefits associated with the item will flow to the Group and the cost of the item can be measured reliably. All other repairs and maintenance are charged to the statements of comprehensive income during the financial period in which they are incurred.

(m) Investment properties

Investment properties include land held for long-term capital appreciation and buildings leased out under operating leases. Properties that comprise a portion held to earn rentals and a portion for own use or occupation will only be classified as investment property if

Steamships Trading Company Limited Year Ended 31 December 2015 (Amounts in Kina 000's)

an insignificant portion is held for own use of occupation. Investment properties are recognised when it is probable that future economic benefits associated with the property will flow to the Group and the cost of the investment property can be reliably measured. Investment properties are stated at cost less accumulated depreciation and accumulated impairment losses. Transaction costs are included on initial measurement. Borrowing costs directly attributable to the acquisition or construction of qualifying assets are added to the cost of those assets until the assets are ready for their intended use. The fair values of investment properties are disclosed in the Note 11. These are assessed using internationally accepted valuation methods, such as taking comparable properties as a guide to current market prices or by applying the discounted cash flow method. Like property, plant and equipment, investment properties are normally depreciated using the straight-line method over similar useful lives.

(n) Goodwill

Goodwill represents the excess of the cost of an acquisition over the fair value of the Group's share of the net identifiable assets of the acquired business at the date of acquisition.

Goodwill is capitalised and assessed for impairment annually or more frequently if events or changes in circumstances indicate a potential for impairment and is carried at cost less impairment losses. Any impairment is recognised immediately as an expense and is not subsequently reversed.

Gains and losses on the disposal of an entity include the carrying amount of goodwill relating to the entity sold. Goodwill is allocated to cashgenerating units for the purpose of impairment testing.

(o) Trade and other payables

These amounts represent obligations to pay for goods and services that have been acquired in the ordinary course of business from suppliers. They are classified as current liabilities if payment is due within one year or less. Trade payables are recognised initially at fair value and subsequently measured at amortised cost using the effective interest method. The amounts are unsecured and are usually paid within 30 days of recognition.

(p) Provisions

Provisions are recognised when the Group has a present legal or constructive obligation as a result of past events; it is probable that an outflow of

resource embodying economic benefits will be required to settle the obligation; and a reliable estimate of the amount of the obligation can be made.

A liability for annual leave is recognised and measured at the amount of unpaid leave at amounts expected to be paid to settle the present entitlements. A liability for long service leave is recognised taking into consideration expected future wage and salary levels, experience of employee departures and periods of service, discounted to present values.

A provision for estimated ship dry docking costs is only recognised where the Group has a contractual obligation under a Bare Boat charter agreement in from a third party. Dry docking costs relating to ships not under third party long term charter agreements are only recognised as incurred, and are capitalised to the extent that the previously assessed economic benefits associated with the asset are restored.

(q) Employee benefits

(i) Short term obligations

Liabilities for wages and salaries, including non-monetary benefits, annual leave and accumulating sick leave expected to be settled within 12 months after the end of the period in which the employees render the related service are recognised in respect of employees' services up to the end of the reporting period and are measured at the amounts expected to be paid when the liabilities are settled. The liability for annual leave and accumulating sick leave is recognised in the provision for employee benefits. All other short term employee benefit obligations are presented as payables.

(ii) Other long-term employee benefit obligations

The liability for long service leave and annual leave which is not expected to be settled within 12 months after the end of period in which the employees render the related service is recognised in the provision for the employee benefits and measured as the present value of expected future payments to be made in respect of services provided by employees up to the end of the reporting period using the projected unit credit method. Consideration is given to expected future wage and salary levels, experience of employee departments and periods of service. Expected future payments are discounted using the market yields at the end of the reporting period on national government bonds with terms to maturity and currency that match, as closely as possible, the estimated future cash outflows.

Steamships Trading Company Limited Year Ended 31 December 2015 (Amounts in Kina 000's)

(iii) Termination benefits

Termination benefits are payable when employment is terminated by the Group before the normal retirement date, or whenever an employee accepts voluntary redundancy in exchange for these benefits. The Group recognises termination benefits at the earlier of the following dates: (a) when the Group can no longer withdraw the offer of those benefits; and (b) when the entity recognises costs for a restructuring that is within the scope of IAS 37 and involves the payment of termination benefits. In the case of an offer made to encourage voluntary redundancy, the termination benefits are measured based on the number of employees expected to accept the offer. Benefits falling due more than 12 months after the end of the reporting period are discounted to their present value.

(r) Borrowings

Borrowings are recognised initially at fair value, net of any transaction costs incurred, and are subsequently measured at amortised cost using the effective interest method. Borrowings are classified as current liabilities unless the Group has an unconditional right to defer settlement of the liability for at least 12 months after the end of the reporting period.

(s) Impairment of assets

Assets that have an indefinite useful life are not subject to amortisation and are tested annually for impairment. Assets that are subject to depreciation or amortisation are reviewed for impairment whenever events or changes in circumstances indicate that the carrying amount may not be recoverable. An impairment loss is recognised for the amount by which the asset's carrying value exceeds its fair value less costs to sell. For the purpose of assessing impairment, assets are grouped at the lowest levels for which there are separately identifiable cash flow (cash generating units).

(t) Borrowing costs

Borrowing costs incurred for the construction of qualifying assets which are assets that take a substantial period of time to get ready for their intended use or sale, are capitalised during the period of time that is required to complete and prepare the asset for its intended use or sale. Other borrowing costs are expensed.

The capitalisation rate used to determine the amount of borrowing costs to be capitalised is the weighted average interest rate applicable to the entity's outstanding borrowings during the year, in this case 5.7% (2014 – 5.7%).

(u) Segment reporting

Operating segments are reported in a manner consistent with the internal reporting provided to the chief operating decision maker. The chief operating decision maker who is responsible for allocating resources and assessing performance of the operating segments, has been identified as the Strategic Steering Committee.

(v) Earnings per share

Basic earnings per share is calculated by dividing the profit attributable to equity holders of the Group, by the weighted average number of ordinary shares outstanding during the financial year. There are no potential ordinary shares on issue and hence the diluted earnings per share is equal to the basic earnings per share...

(w) Goods and services tax (GST)

Revenues, expenses and assets are recognised net of the amount of associated GST unless an exempted item. Receivables and payables are stated inclusive of GST. The amount of GST recoverable from, or payable to, the Taxation authority is included with other receivables or payables in the balance sheet.

(x) Leases

Leases under which the Group assumes substantially all the risks and rewards incidental to ownership have been classified as finance leases and are capitalised. The asset and corresponding liability are recorded at inception of the lease at the fair value of the leased asset, at amounts equivalent to the discounted present value of minimum lease payments including residual values.

The finance cost is charged to the profit or loss over the lease period so as to produce a constant periodic rate of interest on the remaining balance of the liability for each period.

Capitalised leased assets are depreciated over their expected lives in accordance with rates established for other similar assets.

Operating lease payments are representative of the pattern of benefits derived from the leased assets and accordingly are charged to the profit and loss account in the periods in which they are incurred.

(y) Rounding of amounts

Amounts in the financial statements have been rounded off to the nearest thousand Kina.

Steamships Trading Company Limited Year Ended 31 December 2015 (Amounts in Kina 000's)

(z) Critical accounting estimates and judgments

Estimates and judgments are continually evaluated and are based on historical experience and other factors, including expectations of future events that may have a financial impact on the entity and that are believed to be reasonable under the circumstances.

The Group makes estimates and assumptions concerning the future. The resulting accounting estimates will, by definition, seldom equal the related actual results. The estimates and assumptions that have a significant risk of causing a material adjustment to the carrying amounts of assets and liabilities within the next financial year are discussed below:

(i) Estimated impairment of goodwill

The Group tests annually whether goodwill has suffered any impairment. The recoverable amounts of cash-generating units have been determined based on value-in-use calculations.

(ii) Estimated fair values of investments

The Group carries an indirect investment in an unlisted entity with changes in fair value being recognised in profit or loss. At the end of each reporting period, a future maintainable earnings calculation is performed, or if available, non-observable market information is used to determine the appropriate fair value of the investment.

(iii) Provision for dry docking

For vessels on long term bare boat charter agreement from a third party, and where the Group has a contractual obligation for dry docking costs, the cost of future dry dockings is provided. The cost of dry docking is not accurately known until the vessels are surveyed and assessed at the commencement of docking. Estimates are based on the dry docking interval (i.e. Special or Interim), repairs considered necessary, its age and docking history. Docking intervals are assumed to be every 4 to 5 years.

Docking costs are often incurred in either AUD, USD or SGD currencies. The costings are updated monthly for the foreign exchange rate.

(iv) Estimated impairment of ships and other plant and equipment

Impairment losses have been recognised in relation to ships, plant and vehicles. The impairment of these ships arose from changes

in expectations of future freight volumes and pricing and changes in ship replacement strategy. A change in the freight market and consequent vehicle replacement policy gave rise to an impairment charge in 2014 for vehicles, while a change in manufacturing strategy has resulted in an impairment charge for plant. Recoverable amounts have been determined using the higher of fair value less cost to sell and its value in use. Fair value has been determined using market based information from observable inputs while value in use has been determined using a post-tax discount rate of 16% (pre-tax approximately 21%).

2. Financial risk management

The Group's activities expose it to a variety of financial risks including market risk (including currency, and interest rate risk), credit risk, liquidity risk and capital risk. The Group's overall risk management program focuses on the unpredictability of financial markets and seeks to minimise potential adverse effects on the financial performance of the Group. Risk management is carried out under policies approved by the Board of Directors.

(a) Market risk

(i) Foreign exchange risk

The Group engages in international purchase transactions and is exposed to foreign exchange risk arising from various currency exposures, primarily with respect to the Australian dollar. Foreign exchange risk arises from recognised assets and liabilities.

The Group's foreign currency purchases do not represent a significant proportion of the Group's costs and as such exposure to foreign currency risk is minimal. It is not the Group's policy to hedge foreign currency risk. As the foreign currency exposure is minimal no sensitivity analysis is provided.

(ii) Price risk

The Group is not significantly exposed to equity securities or commodities price risk.

(iii) Cash flow interest rate risk

The Group's interest rate risk arises from long-term borrowings. Borrowings issued at variable rates expose the Group to cash flow and fair value interest rate risk. Borrowings issued at fixed rates expose the Group to fair value interest rate risk. Long term borrowings are a mix of fixed and variable rate interest. It is not the Group's policy to hedge cash flow and interest rate risk.

Steamships Trading Company Limited Year Ended 31 December 2015 (Amounts in Kina 000's)

At 31 December 2015, if interest rates on PNG Kina-denominated borrowings had been 1% higher/lower with all other variables held constant, post-tax profit for the year would have been K4,089,000 (2014: K4,580,000) lower/ higher, mainly as a result of higher/lower interest expense on floating rate borrowings.

(b) Credit risk

The Group has no significant concentration of credit risk and it is not the Group's policy to hedge credit risk. The Group has policies in place to ensure that sales of products and services are made to customers with an appropriate credit history and has policies that limit the amount of credit exposure to any one customer. Where credit limits were exceeded during the reporting period management has made provision for amounts considered uncollectible.

(c) Liquidity risk

Prudent liquidity risk management implies maintaining sufficient cash and the availability of funding through an adequate amount of committed credit facilities. The Group manages liquidity risk by maintaining sufficient bank balances to fund its operations and the availability of funding through committed credit facilities.

Management monitors rolling forecasts of the Group's liquidity reserve on the basis of expected cash flows.

Undrawn finance facilities as of 31 December were as follows:

	2015 K'000	2014 K'000
Undrawn Facilities	83,000	56,000

The table below analyses the Group's financial liabilities which will be settled on a net basis into relevant maturity groupings based on the remaining period at the balance sheet date to the contractual maturity date. The amounts disclosed in the table are the contractual undiscounted cash flows.

	Less than I year K'000	Between I & 2 years K'000	Between 2 & 5 years K'000	Over 5 years K'000	Total K'000
At 31 December 2015					
Borrowings	(390,836)	(84,208)	(120,000)	-	(595,044)
Borrowings from minority shareholders	(22,933)	-	-	-	(22,933)
Borrowings from related companies	(26,690)	-	-	-	(26,690)
Trade and other payables	(89,456)	-	-	-	(89,456)
Income tax payable	(1,407)	-	-	-	(1,407)
	(531,322)	(84,208)	(120,000)	-	(735,530)
At 31 December 2014					
Borrowings	(42,014)	(552,507)	(75,000)	-	(669,521)
Borrowings from minority shareholders	(17,615)	-	-	-	(17,615)
Borrowings from related companies	(13,579)	-	-	-	(13,579)
Trade and other payables	(101,181)	-	-	-	(101,181)
Income tax payable	(3,821)	-	-	-	(3,821)
	(178,201)	(552,507)	(75,000)	-	(805,717)

The Group does not hold derivative financial instruments.

All loan covenants associated with borrowing arrangements have been met.

Steamships Trading Company Limited Year Ended 31 December 2015 (Amounts in Kina 000's)

(d) Capital risk management

The Group's objectives when managing capital are to safeguard the Group's ability to continue as a going concern in order to provide returns to shareholders and benefits for other stakeholders and to maintain an optimal capital structure to reduce the cost of capital.

In order to maintain or adjust the capital structure, the Group may adjust the amount of dividends paid to shareholders, return capital to shareholders, issue new shares or sell assets to reduce debt.

The Group monitors capital on the basis of the gearing ratio. This ratio is calculated as net debt divided by total capital. Net debt is calculated as external borrowings and unsecured loans less cash and cash equivalents. Total capital is calculated as capital and reserves attributable to the Company's shareholders plus net debt.

The gearing ratios at each balance date were as follows:

	2015 K'000	2014 K'000
Total external borrowing &		
unsecured loans	644,667	700,715
Less: Cash & Cash equivalents	11,538	15,273
Net debt	633,129	685,442
Total equity	836,602	766,737
Total capital	1,469,731	1,452,179
Gearing ratio	43%	47%

(e) Fair value estimation

IFRS 7 "Financial Instruments: Disclosures" requires disclosure of fair value measurements by level of the following fair value measurement hierarchy:

Quoted prices (unadjusted) in active markets for identical assets or liabilities (level 1).

Inputs other than quoted prices included within level 1 that are observable for the asset or liability, either directly (that is, as prices) or indirectly (that is, derived from prices) (level 2).

Inputs for the asset or liability that are not based on observable market data (that is, unobservable inputs) (level 3).

If one or more of the significant inputs is not based on observable market data, the instrument is included in level 3.

The parent entity does not hold any financial assets other than cash and receivables.

Steamships Trading Company Limited Year Ended 31 December 2015 (Amounts in Kina 000's)

3. Operating results

	Consolidated		Pare	nt Entity
	2015	2014	2015	2014
(a) Revenue and other income comprises:				
Revenue from sale of goods	114,754	114,729	-	-
Revenue from provision of services	658,781	764,538	-	-
Dividend income	-	-	38,044	78,347
Total Revenue	773,535	879,267	38,044	78,347
Other income *	48,285	11,674	5,432	21,568

^{*} Other income principally represents a gain on deconsolidation of K18.8M and an insurance claim of K27.5M (2014: a gain of K7M on the sale of Datec Limited on a consolidated basis and a gain of K17M for the parent entity).

(b) Expenses comprise:				
Cost of sales	135,708	187,369	-	-
Staff costs (note 3c)	158,760	162,680	=	=
Depreciation and amortisation	102,142	104,723	2,214	2,613
Impairment of fixed assets	29,441	20,865	-	-
Impairment of other assets	916	9,725	-	-
Impairment of goodwill	-	4,010	-	-
Electricity and fuel	57,959	78,989	-	-
Other operating expenses	175,156	162,269	1,928	2,093
Total Operating expense	660,082	730,630	4,142	4,706
(c) Staff costs:				
Wages and salaries	115,926	120,986	-	-
Retirement benefit contributions	7,645	7,453	-	-
Accommodation and other benefits	35,189	34,241	-	-
	158,760	162,680	=	-
Number of staff employed by the				
Group at year end:				
Full Time	4,292	4,159	-	-

Steamships Trading Company Limited Year Ended 31 December 2015 (Amounts in Kina 000's)

3. Operating results (continued)

	Consolidated		Parent	Entity
	2015	2014	2015	2014
(d) The operating profit before income tax is arrived at	after charging and crediti	ing the following s	pecific items:	
After charging:				
Audit fees	995	1,050	10	10
Fees for non-audit services to Auditors	675	679	-	-
Bad and doubtful debts	1,099	1,764	-	-
Donations	1,618	2,366	-	-
Impairment of fixed assets*	29,441	20,865	-	-
Impairment of goodwill	-	4,010	-	-
Impairment of other assets	916	9,725	-	-
Loss on sale of property, plant and equipment	-	3,365	-	-
After crediting:				
Gain on deconsolidation	18,867	-	-	-
Gain on sale of property, plant and equipment	1,595	-	-	-
Gain on disposal of subsidiary	-	7,079	-	17,548
Net foreign exchange transaction gains	38	1,455	-	-
Insurance receivable*	27,500	-	-	-
*The impairment includes a property fire loss for which a	n insurance recovery is ex	kpected.		
(e) Cost of financing – net:				
Expense*	39,648	28,899	-	-
Income	(13,952)	(91)	(72)	(417)
Net finance costs	25,696	28,808	(72)	(417)

^{*}The interest expense excludes capitalised interest of K1.5M.

(f) Earnings per share

Basic earnings per share are calculated by dividing the net profit attributable to shareholders by the average number of ordinary shares on issue during the year. There is no difference between the basic and diluted earnings per share.

Net profit attributable to shareholders	98,979	88,655
Average number of ordinary shares on issue (thousands)	31,008	31,008
Basic earnings per share (continuing & discontinued operations)	319t	286t
Basic earnings per share (continuing operations)	319t	279t

Steamships Trading Company Limited Year Ended 31 December 2015 (Amounts in Kina 000's)

4. Investments in subsidiaries, associates and joint ventures

	Consolidated		Parer	ent Entity	
	2015	2014	2015	2014	
(a) Investments are accounted for in accordance with the	e policy set out in Note	I(c) and relate to	0:		
Investments in subsidiary companies (note 20)	-	-	171,537	108,268	
Investments in associates (note 21)	20,607	17,636	-	-	
Investments in joint ventures (note 22)	15,851	15,557	23,823	20,051	
	36,458	33,193	195,360	128,319	
(b) Share of after tax profit in associates and joint ventur	res				
Share of profit in associates	3,039	1,808	-	-	
Share of profit in joint ventures	23	2,036	-	-	
	3,062	3,844	-	-	

5. Income Tax

	Cons	Consolidated		ent Entity
	2015	2014	2015	2014
(a) Income tax expense Current tax	39,783	45,339	_	_
Deferred tax	(2,073)	(8,044)	519	70
	37,710	37,295	519	70

(b) The income tax in the Statement of Comprehensive Income is determined in accordance with the policy set out in note I (f). The effective rate of tax charged differs from the statutory rate of 30% for the following reasons.

Prima facie tax on profit before income tax	41,731	40,604	11,822	28,688
Tax effect of rebateable dividends	-	-	(11,413)	(28,871)
Expenses not deductible for tax	6,967	4,596	110	(38)
Deductible expenses not recognised for accounting purposes	(1,737)	(448)	-	-
Income not assessable for tax	(8,665)	(2,373)	=	-
Prior year (over)/under provisions	(586)	(5,084)	-	291
	37,710	37,295	519	70

(c) The deferred tax (liability)/ asset comprises:

Provisions	10,108	14,318	-	5
Tax losses	26,729	19,773	-	· -
Prepayments	(8,891)	(2,284)	-	-
Property, plant and equipment	(24,458)	(30,392)	182	696
	3,488	1,415	182	701
Comprising of				
Deferred tax asset	36,914	33,521	182	701
Deferred tax liability	(33,426)	(32,106)	-	-s /]
	3,488	1,415	182	- 701

Steamships Trading Company Limited Year Ended 31 December 2015 (Amounts in Kina 000's)

5. Income tax (continued)

	Beginning Balance	Charge to profit	Ending Balance
(d) The gross movement on the deferred tax account is as follows:		· ·	
Consolidated			
Provisions	14,318	(4,210)	10,108
Tax losses	19,773	6,956	26,729
Prepayments	(2,284)	(6,607)	(8,891)
Property, plant and equipment	(30,392)	5,934	(24,458)
Total	1,415	2,073	3,488
Parent Company			
Provisions	5	(5)	-
Property, plant and equipment	696	(514)	182
Total	701	(519)	182

(e) Income tax payable is represented as by:

	Consolidated		Parent Entity	
	2015	2014	2015	2014
At I January	3,821	7,713	-	-
Income tax provision	39,783	45,339	-	-
Income tax under/over provided	(586)	3,032	-	-
De-recognition of subsidiary	(610)	-	-	-
Others	1,257	(1,840)	_	-
Tax payments made	(42,258)	(50,423)	-	-
At 31 December	1,407	3,821	-	-

6. Cash and cash equivalents

	Consolidated		Parent Entity	
	2015	2014	2015	2014
Cash and short term deposits	11,538	15,273	1,660	765
	11,538	15,273	1,660	765

The maximum exposure to credit risk at the reporting date is the fair value of cash and cash equivalents on the balance sheet. Cash and short term deposits are held with the Bank of South Pacific and Westpac PNG who have Standard and Poor's long term credit ratings of B+ and AA- respectively.

7. Trade and other receivables

	Consolidated		Parent Entity	
	2015	2014	2015	2014
Trade and other receivables				
Trade receivables	79,075	104,227	-	-
Provision for impairment	(6,082)	(5,305)	-	-
	72,993	98,922	-	-
Other receivables & prepayments	74,837	61,629	1,705	3,376
	147,830	160,551	1,705	3,376

Steamships Trading Company Limited Year Ended 31 December 2015 (Amounts in Kina 000's)

7. Trade and other receivables (continued)

	Со	Consolidated		Parent Entity	
	2015	2014	2015	2014	
(i) Impaired trade receivables					
As at 31 December 2015, trade receivables of K6.1M provided for by management. The ageing of these rec	,	trade debtors wer	re considered impa	aired and were	
3 to 6 months	777	1,084	-	-	
Over 6 months	5,305	4,221	-	-	
	6,082	5,305	-	-	
Movement in the provision for impairment of trade re	ceivables is as follows:				
Opening balance	5,305	6,415	-	-	
Impairments recognised during the year	1,099	1,764	-	-	
Provision released	(322)	(2,874)	-	-	
Total	6,082	5,305	-	-	

The creation and release of the provision for impaired receivables is included in operating expenses in the statement of comprehensive income. Amounts charged to the provision account are generally written off when there is no expectation of recovering the balance outstanding.

(ii) Past due but not impaired

As at 31 December 2015, trade receivables of K3M (2014: K2.9M) were past due but not impaired. These relate to a number of independent customers for whom there is no recent history of default. The ageing analysis of these trade receivables is as follows:

3 to 6 months	586	546	=	-
Over 6 months	2,481	2,310	-	-
	3,067	2,856	-	-

The other classes within trade and other receivables do not contain impaired assets and are not past due. The maximum exposure to credit risk at the reporting date is the fair value of each class of receivable mentioned above. The Group does not hold any collateral as security in relation to these receivables.

(iii) Other receivables and prepayments

Other receivables generally arise from transactions outside the usual operating activities of the Group. Interest may be charged at commercial rates where the terms of repayment exceed three months. Collateral is not normally obtained.

Prepayments relate to advance payments for expenses not yet incurred.

Steamships Trading Company Limited Year Ended 31 December 2015 (Amounts in Kina 000's)

8. Inventories

Consolidated		Parent Entity	
2015	2014	2015	2014
3,650	2,720	-	-
25	-	-	=
40,659	37,380	-	-
(3,326)	(3,040)	-	-
41,008	37,060	=	-
	3,650 25 40,659 (3,326)	2015 2014 3,650 2,720 25 - 40,659 37,380 (3,326) (3,040)	2015 2014 2015 3,650 2,720 - 25 - - 40,659 37,380 - (3,326) (3,040) -

Inventories recognised as an expense during the year ended 31 December 2015 and included in cost of sales and cost of providing services amounted to K80.3M (2014: K77.3M). The provision for obsolescence of inventories during the year increased by K0.3M (2014: by K1.7M increase).

9. Loans to/(from) related companies

(ii oiii) relited companies	Consolidated		Parent Entity	
	2015	2014	2015	2014
Current				
Harbourside Development Limited	159,755	-	-	-
Non-Current				
Harbourside Development Limited	-	152,305	-	-
Colgate Palmolive (PNG) Limited	500	500	500	500
Kelton Investments Limited	-	790	-	-
Pacific Rumana Limited	39,849	-	-	-
	40,349	153,595	500	500
Loans to subsidiaries	-	-	5,212	5,212
	40,349	153,595	5,712	5,712
Current				
Loans from associates and joint ventues:				
Consort Express Lines Limited's associates	(26,690)	(13,579)	-	-
	(26,690)	(13,579)	-	-
Loans from subsidiaries	-	-	(182,592)	(108,110)
	(26,690)	(13,579)	(182,592)	(108,110)

The loan to Harbourside Development Limited is secured and at a commercial fixed rate of 6.5% p.a. maturing in December 2016 at which point the Directors intend to refinance with an external bank. The loan to Pacific Rumana Limited is unsecured and at a commercial variable rate of 9.25%.

Steamships Trading Company Limited Year Ended 31 December 2015 (Amounts in Kina 000's)

10. Property, plant & equipment

	Plant and			
	Property	Ships	Vehicles	Total
Consolidated				
2015				
Cost	479,944	312,797	510,953	1,303,694
Accumulated depreciation (including impairment losses)	(86,338)	(173,008)	(312,752)	(572,098)
Net book value	393,606	139,789	198,201	731,596
Opening value	355,626	157,699	201,305	714,630
Additions	36,510	13,338	49,925	99,773
Disposals	-	(6,003)	(2,777)	(8,780)
Depreciation	(19,369)	(25,245)	(49,641)	(94,255)
Impairment of fixed assets	580	-	(611)	(31)
Transfers from investment properties	20,259	-	-	20,259
Closing value	393,606	139,789	198,201	731,596
2014				
Cost	464,285	445,022	414,901	1,324,208
Accumulated depreciation (including impairment losses)	(108,659)	(287,323)	(213,596)	(609,578)
Net book value	355,626	157,699	201,305	714,630
Opening value	376,605	114,566	231,564	722,735
Additions	-	68,497	66,102	134,599
Sale of Subsidiary	(150)	-	(10,778)	(10,928)
Disposals	-	(251)	(13,900)	(14,152)
Depreciation	(14,075)	(25,113)	(50,818)	(90,006)
Transfers	(6,754)	-	-	(6,754)
Impairment losses	-	-	(20,865)	(20,865)
Closing value	355,626	157,699	201,305	714,630
Parent				
2015				
Cost	73,206	-	5,686	78,892
Accumulated depreciation	(48,657)	-	(4,075)	(52,732)
Net book value	24,549	-	1,611	26,160
Opening value	25,370	-	1,450	26,820
Additions	997	-	695	1,692
Transfers	(147)	-	9	(138)
Depreciation	(1,671)	-	(543)	(2,214)
Closing value	24,549	-	1,611	26,160

Steamships Trading Company Limited Year Ended 31 December 2015 (Amounts in Kina 000's)

10. Property, plant & equipment (continued)

			Plant and	
	Property	Ships	Vehicles	Total
Parent				
2014				
Cost	74,580	-	6,118	80,698
Accumulated depreciation	(49,210)	-	(4,668)	(53,878)
Net book value	25,370	-	1,450	26,820
Opening value	27,296	-	1,648	28,944
Additions	224	-	386	610
Disposals	(109)	-	(12)	(121)
Depreciation	(2,041)	-	(572)	(2,613)
Closing value	25,370	=	1,450	26,820

(a) Assets in the course of construction

The carrying amounts of the assets disclosed above include the following expenditure recognised in relation to property, plant and equipment and investment properties which are in the course of construction:

	Consolidated		Parent Entity	
	2015	2014	2015	2014
Property (classified as investment properties in note 11)	52,733	34,918	-	-
Ships	6,649	31,531	-	-
Plant and vehicles	20,068	20,892	-	-
Total assets in the course of construction	79,450	87,341		-

The cost of additions in 2015 includes capitalised borrowing costs of K1.5M (2014: K4.9M) in relation to qualifying assets.

(b) Impairment losses

During the year the Directors performed an impairment review on all key assets of the Group. As a result of this assessment the impaired charge includes Knil (2014: K20.9M) impairment on vehicles and K24.9M (2014: K3.9M) on plant and buildings. The latter principally arose from fire damage to a building in 2015.

During 2014 impairment losses have been recognised in relation to property, plant and vehicles. A decision to close the Highlands Highway operations of East West Transport led to an impairment charge for vehicles, while a change in manufacturing strategy resulted in an impairment charge for plant.

There are no other further conditions that indicate impairment of property, plant and equipment as at 31 December 2015.

Steamships Trading Company Limited Year Ended 31 December 2015 (Amounts in Kina 000's)

11. Investment properties

Investment properties represent the Group's residential and commercial properties that are available for external lease rather than internal use. Properties used by the Group are shown in 'Property' within note 10.

	Consolidated		Parent Entity	
	2015	2014	2015	2014
Cost	469,342	497,697	-	-
Accumulated depreciation	(127,983)	(97,204)	-	-
Net book value	341,359	400,493	-	-
Opening value	400,493	343,658	-	-
Additions	9,889	66,729	-	-
De-recognition of subsidiary	(5,738)	-	-	-
Disposals	(5,728)	(1,932)	-	_
Transfers to property, plant & equipment	(20,259)	6,754	-	-
Impairment	(29,410)	-	-	_
Depreciation	(7,888)	(14,716)	-	-
Closing value	341,359	400,493	-	-

(a) Amounts recognised in profit/loss for investment properties

,	 Consolidated		Parent Entity	
	 2015	2014	2015	2014
Rental income	125,104	112,927	-	-
Repairs and maintenance attributable to rental properties under non-cancellable leases	(949)	(3,607)	-	-
Operating expenses directly attributable to rental properties under non-cancellable leases	(2,535)	(11,408)	-	-

(b) Valuation basis

Properties include commercial and residential properties occupied by Group businesses together with commercial and residential investment properties which are available for external lease. An analysis of the carrying amount and estimated range of fair values for each category of property is shown below. Fair values have been estimated internally, based on market evidence of property values, supported by independent professional valuations as at December 2015 for a selected sample of representative properties and discounted value in use assessments for hotel properties.

Included in properties are the following:		Valuatio	n Range
	NBV	Lower	Higher
Investment properties	341,359	758,730	947,987
Other properties (note 10)	393,606	872,823	1,090,538
Total	734,965	1,631,553	2,038,525

The independent valuer utilised certain historical facts and relevant market data available up to the date of valuation in reaching their opinion to the valuation of the properties, including use of comparable sales and capitalisation rates.

(c) Non-current assets pledged as security

Refer to note 15 for information on non-current assets pledged as security by the Group.

(d) Contractual receivables

Minimum lease receivables under non-cancellable operating leases of investment properties not recognised in the financial statements are receivable as follows:

	Consolidated		Parent Entity	
	2015	2014	2015	2014
Within one year	142,686	110,728	-	A / A
Later than one year but not later than five years	144,072	116,264	-	- / -)
Later than five years	183,876	148,385	-	
-	470,634	375,377	-,	

Steamships Trading Company Limited Year Ended 31 December 2015 (Amounts in Kina 000's)

12. Intangible assets

	Consolidated		Parent Entity	
	2015	2014	2015	2014
	00.401	02717		
Opening value	80,491	93,617		-
Disposal of subsidiary	=	(9,116)	-	-
Impairment during the year	-	(4,010)	-	
Closing value	80,491	80,491	-	-

Goodwill is allocated to the Group's cash-generating units (CGUs) identified according to operating segment. The goodwill balance of K80.5M (2014: K80.5M) is attributable to various business acquisitions in the logistics and commercial segments including Consort (K0.5M), Laga Industries (K3.6M), Pacific Towing (K67.4M) and New Britain Shipping (K9M). The recoverable amount of a CGU is determined based on value-in-use calculations. These calculations use pre-tax cash flow projections based on financial budgets approved by management covering a three year period. Growth beyond year three for the purpose of the impairment testing is set at 5.1%. A post-tax discount rate of 16.0% (2014: 15.9%) has been used and reflects specific risks relating to the operating segment.

13. Trade and other payables

	Consolidated		Pa	Parent Entity	
	2015	2014	2015	2014	
Trade Payables	48,737	49,921	-	-	
Accruals	38,418	34,036	-	-	
Other payables	2,301	17,224	-	17	
	89,456	101,181	=	17	

All trade and other payables are due and payable within 12 months and are recorded at their carrying value.

14. Provisions for other liabilities and charges

	Employee	Dry Dock	Other	2015 Total	2014 Total
Opening value	18,409	4,146	1,692	24,247	22,193
Charged to profit & loss	7,451	3,158	=	10,609	18,445
Write off during sale of business unit	-	-	=	-	(2,326)
Utilised during year	(7,967)	(3,457)	(1,692)	(13,116)	(14,065)
Closing value	17,893	3,847	=	21,740	24,247
Current	6,123	3,847	=	9,970	12,411
Non-current	11,770	=	=	11,770	11,836
·	17,893	3,847	-	21,740	24,247

A description of employee and dry dock provisions is disclosed in note 1p.

Steamships Trading Company Limited Year Ended 31 December 2015 (Amounts in Kina 000's)

15. Borrowings

	Consolidated		Parent Entity	
	2015	2014	2015	2014
Current:				
Bank overdrafts (secured)	18,141	26,214	-	=
Bank loans (secured)	237,695	15,800	-	-
Other loans (unsecured)	22,933	17,615	-	-
Other loans (secured)	135,000	-		
	413,769	59,629	-	-
Non-current:				
Other loans (secured)	-	135,000	-	-
Bank loans (secured)	204,208	492,507	-	-
	204,208	627,507	-	-
Total Borrowings	617,977	687,136	=	=

Mortgages over certain of the Group's properties and a registered equitable charge over the remainder of the Group's assets, undertakings and uncalled capital are held by the Group's bankers as security for the bank overdrafts and secured loans.

Interest is paid on all loans at commercial rates at a discount to Indicator Lending Rates. The effective interest rate on bank facilities at the balance sheet date was 5.7% (2014: 5.7%). Bank overdrafts are interest-only with no agreed repayment schedule. Bank loans are secured loans with varying terms. The effective interest rate on other loans is 5.7% (2014: 6.2%).

The fair value of borrowings approximates their carrying amounts. Borrowing terms, margins and credit risk factors approximate currently obtainable levels for similar facilities.

Certain borrowing facilities mature in 2016 and the Directors are currently negotiating renewal terms under a Common Deed Terms agreement with underlying bilateral facilities. It is anticipated that renewals will be secured for a 3 to 5 year term.

16. Issued capital

	Consolidated		Pa	Parent Entity	
	2015	2014	2015	2014	
(a) Issued and paid up capital					
Ordinary shares	24,200	24,200	24,200	24,200	

(b) Number of shares

Number of shares	Number of shares (000's)			
Ordinary shares	31,008	31,008	31,008	31,008

In accordance with the Papua New Guinea Companies $\mathop{\mathrm{Act}}$ 1997 the shares have no par value.

The Company's securities consist of ordinary shares which have equal participation and voting rights.

Steamships Trading Company Limited Year Ended 31 December 2015 (Amounts in Kina 000's)

17. Related party disclosures

(a) Parent entity

The Group is controlled by John Swire & Sons (PNG) Limited, which owns 72.12% of the Company's shares. The ultimate Holding Company is John Swire & Sons Limited, incorporated in England.

(b) Interest in subsidiaries, associates and joint ventures:

These are set out in notes 20, 21 and 22 respectively.

(c) Directors:

G.L. Cundle, P.W. Langslow and S.C.Pelling are directors of John Swire & Sons (PNG) Limited.

(d) Remuneration:

Income received or due and receivable both by Directors and senior managers in connection with the management of the Group companies is shown in the Directors' Report.

	Consolidated		Parent Entity	
	2015	2014	2015	2014
Key management personnel disclosure				
Wages and salaries	9,931	10,258	-	-
Other short term benefits	1,159	1,415	-	-
Long-term benefits	21	342	-	-
(e) Material transactions:				
Sales of goods and services				
- Associates & joint ventures	60,575	56,981	-	-
- Key Management	278	21	-	-
- Associated Groups	45,237	29,146	-	-
Lease and rental income				
- Associated Groups	1,338	3,287	-	-
Dividends received				
- Subsidiaries, associates & joint ventures	5,067	2,935	38,044	78,337
Management fees income				
- Associates & joint ventures	-	868	-	-
- Key Management	-	6	-	-
Purchase of goods and services				
- Associates & joint ventures	(43,236)	(31,653)	-	-
- Associated Groups	(5,105)	(106)	-	-
- Shareholders of associated companies	-	-	-	-
Management fees paid				
- Associates & joint ventures	(421)	(100)	-	-
- Other shareholders	-	(1,548)	-	-
Purchase of assets				
- Associates & joint ventures	(1,138)	(830)	-	=
Lease rental expense				
- Other Shareholders	(6,672)	(291)	=	-
Container/Charter hire fee				
- Other Shareholders	(145)	(15,334)	-	-

Steamships Trading Company Limited Year Ended 31 December 2015 (Amounts in Kina 000's)

17. Related party disclosures (continued)

	Consol	idated	Parent Entity	
-	2015	2014	2015	2014
Finance Cost				
- Other shareholders	-	(3,533)	_	-
Dividends paid		,		
- Other shareholders (minority interest)	(2,795)	(3,624)	-	-
- Controlling shareholder	(34,605)	(48,080)	(34,605)	(48,080
- Significant shareholder	(9,608)	(13,367)	(9,608)	(13,367)
Loans to/(from) related companies				
- Other shareholders	(106,628)	(62,586)	-	-
Insurance premiums				
- Affiliated party	(11,474)	(14,396)	-	_
Loans from related companies:				
Associates and joint ventures:				
Consort associates (note 9)	(26,690)	(13,579)	_	-
Consort shareholders (note 15)	(22,773)	(17,455)	-	-
Basilok Limited (note 15)	(160)	(160)	-	-
Loans to related companies:				
Colgate Palmolive Limited (note 9)	500	500	500	500
Harbourside Development Limited (note 9)	159,755	152,305	-	
Kelton Investments (note 9)	-	790		=
Subsidiary Companies (note 9)			-	-
Subsidiar / Companies (note /)	-	=	5,212	- - 5,212

Steamships Trading Company Limited Year Ended 31 December 2015 (Amounts in Kina 000's)

18. Reconciliation of profit after income tax to net cash inflow from operating activities

	Consolidated		Paren	t Entity
	2015	2014	2015	2014
Profit for the year after tax	101,394	100,145	38,887	95,556
Depreciation and impairment	131,583	127,689	2,215	2,613
Dividend and interest income	-	(91)	(38,044)	(78,347)
Net loss (gain) on sale of fixed assets	(1,595)	3,365	139	-
Goodwill impairment	-	4,010	-	-
Gain on sale of investment	-	(7,097)	-	(17,548)
Gain on deconsolidation	(18,867)	-	-	-
Share of profit of associates and joint ventures	(3,062)	(3,844)	-	-
Income tax expense	37,710	37,295	-	-
Change in operating assets and liabilities, net of effects from pur	rchase of controlled	entity		
(Increase)/decrease in trade debtors	(8,548)	(1,939)	(3,843)	(1,717)
(Increase)/decrease in inventory	(3,948)	28,818	-	-
(Increase)/decrease in deferred tax asset	(3,393)	(12,440)	519	70
(Increase)/decrease in operating assets	(12,431)	(37,391)	-	-
Increase/(decrease) in trade creditors	(1,184)	(14,005)	17	(195)
(Decrease)/increase in other operating liabilities	(13,744)	(2,507)	-	-
(Decrease)/increase in provision for income tax payable	(2,414)	(3,892)	-	-
Increase/(decrease) in deferred tax liability	1,320	4,396	-	-
Net cash inflow from operating activities	202,821	222,512	(110)	432

19. Retirement benefit plans

The total cost of retirement benefits of the Group in 2015 was K7.6M (2014: K7.4M). The Group participates in the National Superannuation Fund of Papua New Guinea, a multi-employer defined contribution fund, on behalf of all citizen employees with minimum employer and employee contribution rates established by legislation. The Group also contributes to a defined contribution superannuation plan on behalf of expatriates. The defined contribution superannuation plan was established in 2002.

The parent entity does not employ staff directly; consequently there was no charge during the year

Steamships Trading Company Limited Year Ended 31 December 2015 (Amounts in Kina 000's)

20. Investment in subsidiaries

Significant investments in subsidiaries

The consolidated financial statements incorporate the assets, liabilities and results of the following subsidiaries in accordance with the accounting policy described in Note 1 (c):

Name of Entity	Country of Incorporation	Class of Shares	Equity Holdings* 2015	Equity Holdings* 2014
Consort Express Lines Limited	Papua New Guinea	Ordinary	70.2	51
Kavieng Port Services Limited	Papua New Guinea	Ordinary	60	60
Kiunga Stevedoring Company Limited	Papua New Guinea	Ordinary	100	100
Lae Port Services Limited	Papua New Guinea	Ordinary	51	51
Laga Industries Limited	Papua New Guinea	Ordinary	100	100
Madang Port Services Limited	Papua New Guinea	Ordinary	60	60
Middle Fly Shipping Limited****	Papua New Guinea	Ordinary	-	50
New Britain Shipping Limited**	Papua New Guinea	Ordinary	50	50
Oro Port Services Limited	Papua New Guinea	Ordinary	100	100
Pacific Towing (PNG) Limited	Papua New Guinea	Ordinary	100	100
Pacific Rumana Limited***	Papua New Guinea	Ordinary	-	50
Pacific Rumana Mobile Investments Limited	Papua New Guinea	Ordinary	79.8	79.8
Palm Stevedoring & Transport Limited	Papua New Guinea	Ordinary	56.7	50.3
Port Services PNG Limited	Papua New Guinea	Ordinary	54	54
Steamships Limited	Papua New Guinea	Ordinary	100	100
Windward Apartments Limited	Papua New Guinea	Ordinary	100	100

^{*}The portion of ownership is equal to the proportion of voting power held.

Shares in subsidiary companies have been stated at cost or fair value on acquisition less dividends received from pre-acquisition profits.

Steamships Trading Company Limited has granted a call option to a minority shareholder of Consort Express Lines in the event of any recovery under a charter performance guarantee to enforce a proportional equity capital buy back. At 31 December 2015 the performance guarantee obligations were substantially met.

^{**} Consolidated by virtue of control over the operating decisions and returns. As at December 31, 2015 Steamships Trading Company still has control over this entity.

^{***} Loss of management control from 1 January 2015 (refer to note 22).

^{****} Amalgamated to Steamships Limited on 30 November 2015.

Steamships Trading Company Limited Year Ended 31 December 2015 (Amounts in Kina 000's)

21. Investment in associates

(a) Movement in carrying amounts

	Consc	Consolidated		
	2015	2014	2015	2014
Opening value	17,636	16,449	-	-
Share of profits before tax	4,341	2,583	-	-
Income tax expense	(1,302)	(775)	-	-
Dividends received	(68)	(621)	-	-
Closing value	20,607	17,636	-	-

The equity method is used to account for all interests in associates on a consolidated basis.

(b) Summarised financial information of equity accounted associates.

The Group's share of the results of its principal associates and its aggregated assets (including goodwill) and liabilities are as follows:

2015	Ownerships Interest %	Assets	Liabilities	Carrying Value	Revenue	Profit
Makerio Stevedoring Limited	31.7	1,374	469	905	447	194
Nikana Stevedoring Limited	31.7	1,230	177	1,053	326	167
Riback Stevedoring Limited	34.4	25,597	7,004	18,593	10,924	2,667
United Stevedoring Limited	16.9	421	365	56	2,770	11
		28,622	8,015	20,607	14,467	3,039

2014	Ownerships Interest %	Assets	Liabilities	Carrying Value	Revenue	Profit
Makerio Stevedoring Limited	23.3	916	138	779	686	291
Nikana Stevedoring Limited	23.3	933	48	885	364	198
Riback Stevedoring Limited	25.1	18,437	2,510	15,927	8,620	1,311
United Stevedoring Limited	12.4	179	134	45	2,208	8
		20,465	2,830	17,636	11,878	1,808

The associates provide stevedoring services to various external and Group shipping entities.

All associated companies are incorporated and operate in Papua New Guinea.

There are no contingent liabilities relating to the Group's interest in the associates.

Steamships Trading Company Limited Year Ended 31 December 2015 (Amounts in Kina 000's)

22. Investment in joint ventures

(a) Movement in carrying amounts

	Consolidated		Parent Entity	
	2015	2014	2015	2014
Opening value	15,557	15,021	20,051	20,05
Share of profits before tax	33	2,907	-	-
Income tax expense	(10)	(871)	-	-
Dividends received	(5,000)	(1,500)	-	-
New joint ventures	5,271	-	3,772	=
Closing value	15,851	15,557	23,823	20,051

The interest in joint ventures is accounted for in the financial statements using the equity method of accounting.

(b) Information relating to the joint ventures is set out below.

2015	Ownership Interest %	Assets	Liabilities	Carrying Value	Revenue	Profit
Colgate Palmolive (PNG) Limited	50	12,391	7,196	5,195	37,016	2,496
Harbourside Development	50	9,596	5,127	4,469	3,026	(3,390)
Pacific Rumana Limited	50	4,220	1,805	2,415	7,375	917
Viva No. 31 Limited	50	3,772	-	3,772	-	-
		29,979	14,128	15,851	47,417	23

2014	Ownership Interest %	Assets	Liabilities	Carrying Value	Revenue	Profit
Colgate Palmolive (PNG) Limited	50	11,393	3,695	7,698	32,989	2,036
Harbourside Development	50	7,859	-	7,859	-	-
		19,252	3,695	15,557	32,989	2,036

Viva No. 31 Limited is a new joint venture company and is currently developing a commercial property in Madang. Colgate Palmolive (PNG) Limited is a long held investment providing investment returns to the Group. Harbourside Development is a property investment company that also has commercial property in Port Moresby. Starting I January 2015, the Company no longer controls the governing of financial and operating policies of Pacific Rumana Limited due to increased participation of the Joint Venture partner, accordingly the Company has recognised the deconsolidated related interests of Pacific Rumana Limited and instead recognised the equity accounted investment at fair value. A gain on deconsolidation of K18.9M was recognised for which no consideration was received. The Group's share of the capital commitments of joint ventures at 31 December 2015 is K2.2M (2014: K11.1 M).

There are no contingent liabilities arising from the Group's interests in the joint ventures.

Steamships Trading Company Limited Year Ended 31 December 2015 (Amounts in Kina 000's)

23. Business combinations

Increase in shareholding in Consort Express Lines

On 1 July 2015, the Group merged Steamships Coastal Shipping (SCS), a division of Steamships Limited, with Consort Express Lines Limited (CELL) and increased its shareholding from 51 % to 70.2%.

The equity (merged assets) contributed by SCS amounted to K63.5M, with the fair value of these net assets amounting to K58.5M resulting in goodwill recorded of K5.0M. The goodwill is attributable to existing project charter arrangements. Internal goodwill is eliminated on consolidation.

24. Discontinued Operations

On 31 July 2014, the Group disposed of its 100% interest in Datec (PNG) Ltd to Telikom PNG Ltd.

The 31 December 2014 results from the discontinued activities were derived from:

a) Profit & loss for the period were:

	7 Months 2014
Revenue	62,441
Operating expenses	(59,156)
Profit before tax	3,285
Profit after tax	2,093

- b) The subsequent sale for cash consideration of K36M resulted in a capital gain for the Group of K7M (parent K17M).
- c) Cash flows for the period were:

	7,864
Financing cash flows	(4,998)
Investing cash flows	2,048
Operating cash flows	10,814

Steamships Trading Company Limited Year Ended 31 December 2015 (Amounts in Kina 000's)

25. Segmental reporting

(a) Description of segments

The Board considers the business from a product perspective and have identified four reportable segments. A brief description of each segment is outlined below:

- Commercial consists the manufacture and distribution of consumer products.
- Hotels and property consists of the hotels owned and operated by the Group and also its property leasing division. The assets are stated at historical cost net of accumulated depreciation and includes new assets in the course of construction.
- Logistics consists of shipping and land based freight transport and related services divisions.
- Finance and investment consists of the head office administration function.

(b) Segment information

The segment information provided to the Board for the reportable segments for the year ended 31 December 2015 is as follows:

_	Commercial	Hotels & Property	Logistics	Finance & Investment	Total
2015					
External revenue	114,754	273,024	382,747	3,010	773,535
Intersegmental revenue	822	31,493	3,157	-	35,472
Interest revenue	-	-	255	13,697	13,952
Interest expense	(2)	(8)	(9,721)	(29,917)	(39,648)
Depreciation and amortisation	(4,834)	(43,229)	(51,596)	(2,483)	(102,142)
Segment results	3,086	107,838	6,594	18,524	136,042
Share of joint ventures and associates profit	2,495	(2,472)	3,039	-	3,062
Total tax expense	(2,015)	(33,864)	(20)	(1,811)	(37,710)
Profit from continuing operations	3,566	71,502	9,613	16,713	101,394
Segment assets	96,326	730,913	507,575	292,484	1,627,298
Segment liabilities	(74,954)	(358,506)	(238,795)	(118,441)	(790,696)
Net assets	21,372	372,407	268,780	173,913	836,602
Total assets includes investment in joint ventures and associates	5,195	10,656	20,607	-	36,458
Capital expenditure	7,145	55,501	36,598	10,418	109,662

Steamships Trading Company Limited Year Ended 31 December 2015 (Amounts in Kina 000's)

26. Segmental reporting (continued)

	Commercial	Hotels & Property	Logistics	Finance & Investment	Total
2014					
External revenue	119,147	278,621	481,332	167	879,267
Intersegmental revenue	661	34,822	5,332	-	40,815
Interest revenue	-	-	16	75	91
Interest expense	(8)	(3,709)	(7,033)	(18,149)	(28,899)
Depreciation and amortisation	(6,991)	(40,277)	(58,250)	(1,306)	(106,824)
Impairment losses	(4,562)	(3,568)	(22,460)	-	(30,590)
Gain on sale of properties	-	-	-	11,107	-
Segment results	(15,458)	116,886	23,265	6,810	131,503
Share joint ventures and associates profit	2,036	-	1,808	-	3,844
Total tax expense	4,521	(37,459)	(3,987)	(370)	(37,295)
Profit from continuing operations	(8,901)	79,427	21,086	6,440	98,052
Segment assets	85,739	780,428	504,616	294,535	1,665,318
Segment liabilities	(5,923)	(137,050)	(139,273)	(616,335)	(898,581)
Net assets	79,816	643,378	365,343	(321,800)	766,737
Total assets includes investment in joint venture and associates	es 7,698	7,859	17,636	-	33,193
Capital expenditure	10,094	59,418	130,790	1,026	201,328

These figures include non-controlling interests share of operating profits and assets but exclude discontinued operations.

(c) Geography

The Group operates almost wholly in Papua New Guinea. It is not practical to provide a segment analysis by geographical region within Papua New Guinea. The Group has one insignificant business operation in the Solomon Islands.

Steamships Trading Company Limited Year Ended 31 December 2015 (Amounts in Kina 000's)

26. Contingent liabilities

There were contingent liabilities at the Balance Sheet date as follows:

- (a) The parent entity has given a secured guarantee in respect of the bank overdrafts of certain subsidiaries.
- (b) The parent entity has given letters of continuing financial support in respect of certain subsidiaries, associates and joint ventures.

No losses are anticipated in respect of these guarantees.

27. Commitments

(a) Capital commitments

	Consc	Consolidated		Entity
	2015	2015 2014		2014
Contracts outstanding for capital expenditure:				
- less than 12 months	8,936	25,404	-	-
- I-5 years	=	23,433	=	=
	8,936	48,837	-	=

(b) Lease commitments: Group as lessee

The Group leases various properties under non-cancellable operating leases. The leases have varying terms and renewal rights. On renewal, the terms of the lease are renegotiated.

Commitments for minimum lease payments in relation to non-cancellable operating leases are payable as follows:

Within one year	2,513	2,779	-	-
Later than one year but not later than five years	-	-	-	-
Later than five years	=	=	-	-
	2,513	2,779	-	-

28. Subsequent events

In March 2016 the Directors declared a final dividend of 35 toea per share payable immediately after the Annual General Meeting on 13 May 2016 amounting to K10.8M.

INDEPENDENT AUDITOR'S REPORT

to the Shareholders of Steamships Trading Company Limited



Report on the financial statements

We have audited the accompanying financial statements of Steamships Trading Company Limited (the Company), which comprise the balance sheets as at 31 December 2015, the statements of comprehensive income, statement of changes in equity and statements of cash flows for the year then ended, and the notes to the financial statements that include a summary of significant accounting policies and other explanatory information for both the Company and the Group. The Group comprises the Company and the entities it controlled at 31 December 2015 or from time to time during the financial year.

Directors' responsibility for the financial statements

The Directors are responsible for the preparation of these financial statements such that they give a true and fair view in accordance with generally accepted accounting practice in Papua New Guinea and the Companies Act 1997 and for such internal controls as the Directors determine are necessary to enable the preparation of financial statements that are free from material misstatement, whether due to fraud or error.

Auditor's responsibility

Our responsibility is to express an opinion on these financial statements based on our audit. We conducted our audit in accordance with International Standards on Auditing. These standards require that we comply with relevant ethical requirements and plan and perform the audit to obtain reasonable assurance about whether the financial statements are free from material misstatement.

An audit involves performing procedures to obtain audit evidence about the amounts and disclosures in the financial statements. The procedures selected depend on the auditor's judgement, including the assessment of the risks of material misstatement of the financial statements, whether due to fraud or error. In making those risk assessments, the auditor considers the internal controls relevant to the Company and the Group's preparation of financial statements that give a true and fair view of the matters to which they relate, in order to design audit procedures that are appropriate in the circumstances, but not for the purpose of expressing an opinion on the effectiveness of the Company and the Group's internal control. An audit also includes evaluating the appropriateness of accounting policies used and the reasonableness of accounting estimates, as well as evaluating the overall presentation of the financial statements.

We believe that the audit evidence we have obtained is sufficient and appropriate to provide a basis for our audit opinion.

Opinion

In our opinion, the accompanying financial statements:

- comply with International Financial Reporting Standards and other generally accepted accounting practice in Papua New Guinea; and
- give a true and fair view of the financial position of the Company and the Group as at 31 December 2015, and their financial performance and cash flows for the year then ended.

INDEPENDENT AUDITOR'S REPORT

to the Shareholders of Steamships Trading Company Limited



Report on other legal and regulatory requirements

The Companies Act 1997 requires in carrying out our audit we consider and report on the following matters. We confirm in relation to our audit of the financial statements for the year ended 31 December 2015:

- 1. we have obtained all the information and explanations that we have required;
- 2. in our opinion, proper accounting records have been kept by the Company as far as appears from an examination of those records; and
- 3. we have no relationships with or interests in the Company or any of its subsidiaries other than in our capacities as auditor and tax advisor. These services have not impaired our independence as auditor of the Company and the Group.

Restriction on distribution or use

This report is made solely to the Company's shareholders, as a body, in accordance with the Companies Act 1997. Our audit work has been undertaken so that we might state to the Company's shareholders those matters which we are required to state to them in an auditor's report and for no other purpose. We do not accept or assume responsibility to anyone other than the Company and the Company's shareholders, as a body, for our audit work, for this report or for the opinions we have formed.

PricewaterhouseCoopers

Price atolone Copper.

Grant Burns

Partner

Registered under the Accountants Act 1996

Port Moresby

31 March 2016

DIRECTORS' REPORT

Steamships Trading Company Limited Year ended 31 December 2015

Steamships Trading Company Limited and Subsidiary Companies

The Directors submit their Annual Report for the year ended 31 December 2015 for the Company and its subsidiaries.

Principal Activities and Review of Operations

Full details of the Group's activities are given in the Directors' Review on page 7. The Group continues to operate in the segments of Commercial, Hotels and Property, and Logistics.

The Directors believe that there will be no significant changes in the Group's activities for the foreseeable future.

Changes in Accounting Policies

There are no changes in Accounting Policies in the year.

Result

The Group operating profit for the year attributable to shareholders was K98,979,000 (2014: K88,655,000).

Dividend

The Directors advise that a final dividend of 35 toea per share will be paid immediately after the Annual General Meeting on 13 May 2016. This brings the total dividend declared for the year to 130 toea per share. Dividends payable to shareholders resident outside of Papua New Guinea will be converted to Australian Dollars at the prevailing rate which the Company is able to secure.

Rounding Off

Amounts in the Directors' Report and accounts have been rounded off to the nearest thousand Kina.

DIRECTORS' REPORT

Steamships Trading Company Limited Year ended 31 December 2015

Experience & Interests Register

Directors serving at the date of this report have disclosed the following experience and interests in shares in the Company and provided general disclosure of companies in which the Director is to be regarded as interested as set out below:

G.L. Cundle

Appointed Chairman on 28th February 2015 following W.L. Rothery's retirement

Managing Director from 1st January 2013 to 12th January 2015

Member of the Remuneration Committee

Member of the Strategic Planning Committee

Director since 2013

Mr Cundle joined the Swire Group in 1979 and has extensive corporate experience having worked with the Group in various divisions in Hong Kong, Australia, Korea, Japan and Papua New Guinea. He was a Non-Executive Director of Steamships in 2006-2007 and Steamships Shipping General Manager from 1989-1992. He is a director of John Swire & Sons (PNG) Ltd. He was the Managing Director of Steamships Trading Company Limited from 1st January 2013 to 12th January 2015.

P. Aitsi MBE

Director since 17th November 2014

Mr Aitsi is currently the PNG Country Manager for Newcrest Mining Limited and serves as a director for various Newcrest PNG entities including the position of Chairman of Lihir Gold Limited. He was formerly the country manager for GHD (an engineering firm), former chairman of Transparency International PNG (currently a board member) and the founder Chairman of Digicel Foundation. He also serves on the boards of PNGFM, City Pharmacy Group, Leadership PNG and IPBC.

G. Aopi CBE

Director since 1997

Mr Aopi is an Executive Director of Oil Search Ltd, where he is also Executive General Manager of External & Government Affairs and Sustainability. He has substantial public service and corporate experience in Papua New Guinea currently serving as the Chairman of the PNG Chamber of Mines and Petroleum. He is a Director of Port Moresby Stock Exchange Ltd, Marsh Ltd, Bank of South Pacific Limited, CDI Foundation, Wahinemo Ltd and various other private companies. He is a former Chairman of Telikom PNG Ltd and Independent Public Business Corporation.

Sir M.R. Bromley KBE

Member of the Audit and Risk Committee

Member of the Remuneration Committee

Member of the Strategic Planning Committee

Director, 1986 to 1996

Director since 2000

Sir Michael Bromley has extensive international business experience from over 40 years of operating and advising companies in countries including Singapore, Indonesia, Australia, Russia, China and Papua New Guinea, principally in retail and logistics operations. He is Chairman of Heli Niugini Ltd and AAB Holdings Pty Ltd, and a Director of Pegasus Print Group Pty Ltd, Fasteners & More Pty Ltd, New Guinea Energy Limited, Sonway Asia Ltd, Chemica Ltd, Sig No.1 Ltd, Glock No. 1 Ltd, Broman Ltd, Maps Tuna Ltd, Sek No. 35 Ltd, Hoia Investment Ltd, Venture Ltd and Viva No.31 Ltd.

Relevant Interest in the Company's shares: 19.99%

DIRECTORS' REPORT

Steamships Trading Company Limited Year ended 31 December 2015

D.H. Cox OL, OBE

Managing Director 2004 to 2012

Member of the Audit & Risk Committee (wef 2015)

Member of the Strategic Planning Committee (wef 2015)

Director since 2003

Mr Cox joined Steamships as a Manager in 1992, rising to become Managing Director from 2004-2012. He has extensive experience in the PNG business environment. He is also a Director of Telikom PNG Ltd.

G.J. Dunlop

Chairman of the Audit and Risk Committee

Member of the Strategic Planning Committee

Managing Director 2000 to 2003

Director since 1995

Mr Dunlop is a chartered accountant with extensive experience in the Pacific region. He is a Director of City Pharmacy Group Ltd, Credit Corporation (PNG) Ltd, Hardware Haus Pty Ltd and Mainland Holdings Ltd.

Lady W.T. Kamit CBE

Member of the Audit and Risk Committee

Director since 2005

Lady Winifred Kamit is a former Senior Partner, and currently a consultant at Gadens Lawyers in Port Moresby. She is a Councillor of the Papua New Guinea Institute of National Affairs and Chairperson of Coalition for Change PNG. She is a Director & Secretary of Bunowen Services Ltd and Gadens Administration Services Ltd, and a Director of Newcrest Mining Ltd, Nautilus Minerals Niugini Ltd, Kamchild Ltd, ANZ Banking Group (PNG) Ltd and South Pacific Post Ltd.

P.W. Langslow

Managing Director from 12th January 2015

Mr Langslow joined the Swire group in September 1984 and has been with Cathay Pacific since 1985. Prior to his present appointment, he has held a number of positions in the airline, including country and regional management roles in India, Italy, Canada and Taiwan, as well General Manager Inflight Services and General Manager Airports. He is a director of John Swire & Sons (PNG) Ltd and various Steamships Trading Company subsidiaries, joint ventures and associate companies.

S.C. Pelling

Finance Director & Company Secretary since 2012

Mr Pelling is a chartered accountant who was previously Finance Director for agricultural operations in Africa with James Finlay Ltd, a wholly-owned subsidiary of John Swire & Sons Ltd. He is a Director of John Swire & Sons (PNG) Ltd and various Steamships Trading Company subsidiaries, joint ventures and associated companies.

B.N. Swire

Director from 1 January 2015

Mr. Swire joined John Swire & Sons in 1985 and has since worked at various times in Hong Kong, Papua New Guinea and Japan, concentrating on the Group's marine businesses. He returned to the London Head Office in 1994 and is now the Chairman of John Swire & Sons Ltd., as well as the Non-Executive Chairman of the China Navigation Co. Ltd., and of Swire Oilfield Services Ltd., and a Non-Executive Director of Swire Pacific Offshore Ltd.

Direct and indirect beneficial interest 4.47%

J.H. Woodrow

Director from 7 September 2015

Mr Woodrow is Managing Director of the China Navigation Company Pte Limited (Swire Shipping). He was formerly Director Cargo for Cathay Pacific (2013-2015) and General Manager Cargo Sales & Marketing for Cathay Pacific (2010-2013). He joined John Swire and Sons in September 1990 and spent 15 years in the sea freight industries in Japan and Australia. He was also a director of various companies across Asia including Air Hong Kong Ltd, Air China Cargo Ltd, Cathay Pacific China Cargo Holdings Ltd, Cathay Pacific Services Limited.

Remuneration of Directors

Directors remuneration received or receivable from the Company as Directors during the year, is as follows:

	2015	2014
	K'000	K'000
P. Aitsi	89	П
G. Aopi	89	99
T.J. Blackburn (retired)	44	99
M.R. Bromley	221	152
D.H.Cox	177	99
G.L. Cundle (Chairman)	221	-
G.J.Dunlop	199	129
J.W. Hughes-Hallett (retired)	-	99
W.T. Kamit	133	197
P.W. Langslow *	-	-
S.C. Pelling *	-	-
W.L. Rothery (retired)	-	246
B.N. Swire	89	-
J.H.Woodrow	44	-
	1,306	1,131

^{*} Executive Directors receive no fees for their services as Directors during the year.

Remuneration of Employees

The number of employees other than Directors, whose remuneration and other benefits was within the specified bands are as follows:

Remuneration K'000	2015 No.	2014 No.	Remuneration K'000	2015 No.	2014 No.	Remuneration K'000	2015 No.	2014 No.
100-110	7	-	330-340	2	I	590-600	I	-
110-120	12	13	340-350	_	1	600-610	-	1
120-130	6	14	350-360	2	3	610-620	2	1
130-140	2	6	360-370	1	6	620-630	1	
140-150	3	5	370-380	1	2	630-640		-
150-160	4	9	380-390	2	_	650-660	-	I
160-170	6	7	390-400	4	1	670-680	-	I
170-180	4	6	400-410	2	1	680-690	-	I
180-190	-	2	410-420	-	4	700-710	=	2
190-200	4	3	420-430	4	5	710-720	-	I
200-210	2	2	430-440		-	730-740		-
210-220	2	5	440-450		2	740-750		-
220-230	3	3	450-460	-	1	750-760	-	1
230-240	-	2	460-470		-	790-800	-	2
240-250		3	470-480		1	820-830	2	-
250-260	2		490-500	2	1	890-900		-
260-270	5		500-510	2	2	950-960	2	1
270-280	2	6	520-530		1	970-980		Ι
280-290		6	530-540	2	2	1,030-1,040	-	1
290-300	1		540-550		2	1,050-1,060		= /
300-310	1	2	550-560		-	1,070-1,080	=	1 7
310-320	I	1	560-570	-	2	1,700-1,800	-	, Y
320-330	3	-	580-590	1	1			

For and on behalf of the Board:

Port Moresby 31 March 2016 G.L. Cundle Chairman

P.W. Langslow Managing Director

STOCK EXCHANGE INFORMATION

Steamships Trading Company Limited Year ended 31 December 2015

Shares are listed on the Australian Securities Exchange and the Port Moresby Stock Exchange. The Company has only one class of ordinary shares and all shares carry equal voting rights.

Shareholdings

At 29 February 2016, there were 383 shareholders.

275	Holding	1	+,	1,000 shares
80	Holding	1,001	7	5,000 shares
13	Holding	5,001	- \	10,000 shares
14	Holding	10,001	-	and over

The number of shareholders holding less than a marketable parcel was 14.

The 20 largest shareholders were:	Number of shares	%	
John Swire & Sons (PNG) Limited	22,362,651	72.12	
Bell Potter Nominees Ltd	5,760,000	18.58	
National Superannuation Fund Ltd	1,859,446	6.00	
Berne No 132 Nominees Pty Ltd	446,494	1.44	
John E Gill Operations Pty Ltd	54,727	0.18	
Citicorp Nominees Pty Limited	30,192	0.10	
Kelvinside Pty Ltd	25,000	0.08	
Malcolm Burns Reid	23,067	0.07	
Mr Ramesh Mahtani	21,700	0.07	
Hylec Investments Pty Ltd	20,494	0.07	
HSBC Custody Nominees (Australia) Limited	18,070	0.06	
Intercontinental Assets Pty Ltd	15,000	0.05	
Engoordina Pty Ltd	11,078	0.04	
Derrick Charles Whitaker	10,348	0.03	
Jennifer May Forbes	10,000	0.03	
Miss Shirin Moayyad	10,000	0.03	
Mr Ian H Bryce & Rev Gail D Bryce	9,178	0.03	
Custodial Services Limited	8,768	0.03	
Mary Patricia Haughton	8,161	0.03	
Mrs Judith Scottholland	8,161	0.03	
	30,712,535	99.05	

Applicable Legislation

The Company is incorporated in Papua New Guinea and is not generally subject to Australian Corporations Law including, in particular, Chapter 6 of the Australian Corporations Law dealing with the acquisition of shares (including substantial shareholdings and takeovers). The Company is subject to the requirements of the Papua New Guinea Companies Act 1997, Securities Act 1997 and the Takeovers Code. The Companies Act and the Securities Act regulate the issue and buy-back of shares and contain provisions as to the trading in securities, provisions as to financial benefits to related parties, substantial shareholders provisions, remedies in cases of oppression or injustice and actions by, and access to, records by shareholders.

The Takeovers Code regulates offers where a person already holds more than 20% of the voting rights in a company or where a person becomes the holder of more than 20% of the voting rights in a manner permitted by the Code.

A code offer, which can either be a full offer or a partial offer, must be extended to all holders of voting securities in the Company. The Code also contains compulsory purchase and sale provisions if more than 90% of the shares are acquired under an offer.

Steamships Annual Report

COMPANY DIRECTORY

CHAIRMAN

G. L. Cundle §&

MANAGING DIRECTOR

P.W. Langslow

FINANCE DIRECTOR

S. C. Pelling

NON-EXECUTIVE DIRECTORS

P. Aitsi MBE

G. Aopi CBE

Sir M.R. Bromley KBE §+&

D. Cox OL, OBE +&

G. J. Dunlop +&

Lady W. T. Kamit, CBE +

B.N. Swire

J. H. Woodrow

- + Member of the Audit and Risk Committee
- § Member of the Remuneration Committee
- & Member of the Strategic Planning Committee

SECRETARY

S. C. Pelling

REGISTERED OFFICE

Level 5, Harbourside West, Stanley Esplanade

Telephone: +675 313 7400

P.O. Box 1

Port Moresby, NCD

Papua New Guinea

AUDITORS

PricewaterhouseCoopers

P.O. Box 484

Port Moresby

Papua New Guinea

SHARE REGISTRARS

Computershare Investor Services Pty Limited

GPO Box 2975

Melbourne VIC 3001

AUSTRALIA

Telephone: (Aus) 1300 85 05 05 (Overseas) +61 (0)3 9415 4000

Fax: +61 3 9473 2500

STOCK EXCHANGE

Shares are listed on both the Port Moresby Stock Exchange Limited and the Australian Securities Exchange Limited.

A. R. B. N.

055 836 952

